





Serica Energy plc is an independent oil and gas company with production, development and exploration interests in the UK Continental Shelf and exploration interests in Ireland and Namibia. The company's shares are listed on AIM in London under the symbol SQZ.



#### **CONTENTS**

- 2 Highlights
- 4 Executive Chairman's Statement

#### **6 Strategic Report**

- **6** Chief Executive Officer's report
- 10 Asset portfolio
- **12** BKR Asset acquisition
- **14** Review of operations
- 17 Licence holdings
- 18 Financial review

#### 25 Corporate Governance

- 25 Directors' report
- **27** Corporate governance statement
- **30** Directors' biographies
- **31** Directors' responsibilities statement

#### 32 Financial Statements

- 32 Independent auditor's report
- **39** Financial statements
- **43** Notes to the financial statements
- **77** Reserves
- **78** Glossary
- **79** Corporate information

The Strategic Report of the operations and financial results of Serica Energy plc ("Serica") and its subsidiaries (the "Group") should be read in conjunction with Serica's consolidated financial statements for the year ended 31 December 2017. References to the "Company" include Serica and its subsidiaries where relevant. All figures are reported in US dollars ("US\$") unless otherwise stated.

## **HIGHLIGHTS**



- Operating profit for 2017 of US\$14.1 million, a four-fold increase over 2016 operating profit of US\$3.4 million
- Group profit after tax of US\$17.1 million (2016: US\$10.8 million) after deferred tax credits of US\$6.3 million (2016: US\$7.5 million) arising from tax losses brought forward
- Revenues boosted by strengthening average realised sales prices of US\$53.2 per barrel of oil (2016: US\$42.1
- per barrel) and 41 pence per therm of gas (2016: 33 pence per therm)
- Total cash balances and term deposits at 31 December 2017 of US\$34.0 million, increased from US\$16.6 million at 31 December 2016
- Balance sheet strength maintained with limited capital commitments and borrowings



## **BKR** Assets Acquisition

The acquisition of BP's interests in the Bruce, Keith and Rhum ("BKR") fields, announced on 21 November 2017 and expected to complete in late Q3 2018, transformational for Serica:

- Additional revenue streams counterbalance Serica's current Erskine single field exposure
- Significant additions to production volumes and reserves
- Accelerated utilisation of tax losses enhances value to Serica
- Deal structured to control risk and minimise shareholder dilution



#### **Erskine Field**

- Production averaged just under 2,000 boe per day net to Serica during 2017 despite wax restrictions and December Forties Pipeline System shut-in
- Serica's operating and transportation costs maintained at approximately US\$15 per barrel for the year despite production interruptions
- Capabilities of the Erskine reservoir and wells continue to outperform the projections that Serica made when the asset was first acquired
- Work continues to clear early 2018 blockage in Lomond to Everest condensate export line
- Engineering and procurement commenced for export pipeline bypass to avoid future wax restrictions with expected completion in Q3 2018

#### **Columbus Field**

Serica, as operator of Columbus with a 50% interest, is moving the field towards development:


- Columbus partners have selected an offtake route via the proposed Arran to Shearwater pipeline
- Submission of a field development plan to the OGA targeted for mid-year

#### **Exploration**

- Preparations for a well on the Rowallan prospect in the second half of 2018 are progressing to plan with a site survey completed last December and tendering for a rig underway
- Serica is fully carried on all Rowallan well costs on this high pressure, high temperature prospect
- Serica has participated in three licence applications in the UKCS 30th Offshore Licensing Round



- Completion of the Lomond to Everest export line bypass during Q3 is expected to deliver more consistent Erskine production performance and sales revenues
- Serica's 40% share in 2018 net cash flows from the BKR Assets, accruing under the acquisition agreement, adds to the Company's cash resources upon completion expected in late Q3 2018
- Transition work for the BKR Assets acquisition is well underway:
  - Consultations with transferring staff close to completion and recruitment for additional positions in progress
  - New premises for Aberdeen operations headquarters identified with occupation targeted for mid-summer
  - Serica working with BP, OGA and partners to ensure safe and orderly transition
- Serica's management believes that the increased scale and diversification that the BKR deal brings, along with the associated operating capability, will provide a platform from which to further grow the business through:
  - Identifying and implementing operational efficiencies
  - Targeting investment to further enhance the value of its assets
  - Seeking complementary acquisitions with a continuing focus on the UK North Sea.



#### **EXECUTIVE CHAIRMAN'S**

## **STATEMENT**

#### Dear Shareholder

I am delighted to report that Serica made strong progress in 2017. With the announcement in late November of Serica's acquisition of operated interests in the Bruce, Keith and Rhum fields (BKR Assets), the Company had a very strong finish to what was an excellent year. Gross profits from operations amounted to just under US\$20 million, a three-fold increase over the prior year, derived solely from our interest in Erskine.

Serica's target over the past two/three years has been to diversify the risk associated with being reliant on Erskine as a single production source and grow into a profitable mid-tier independent oil and gas producer through an acquisition led strategy, concentrating on assets where we believed that we could add value through our own expertise. I am very pleased to report that, with the agreement to purchase the BKR Assets from BP we are now well on our way to achieving this goal. These fields hold significant potential which Serica believes it can unlock as a focused, low cost and innovative operator under the leadership of Mitch Flegg who joined us as Chief Executive upon announcement of the transaction.

We welcome Mitch and the team who have joined with him. They will be joined on completion of the acquisition by experienced staff from BP who bring their expertise and knowledge of the assets to cement what I believe will be a very strong and technically competent team capable of running an exciting new growth phase for the Company.

The acquisition of the BKR Assets provides for an effective date of 1 January 2018. Apart from a short period of production interruptions in early January linked to a shutdown of the Forties Pipeline System and the

impact of very severe weather conditions in the latter part of February and early March, the assets have been performing well since the start of this year. The assets are expected to bring material benefit to Serica upon completion of the acquisition, now expected in the third quarter this year. The ensuing period will be taken up by implementing the complex programme to enable a safe and efficient transfer of operations and securing the various consents required for the transfer and ensuing operations. To-date we are making good progress with all of these transition requirements, working closely with BP, partners and the various regulatory bodies.

Further information, as well as an update on Erskine where production is currently suspended due to a pipeline blockage, is provided in the Chief Executive's Report and the Operations and Financial Reviews but the overall impact of the acquisition will be significant to the Company and its future prospects. Underlying reserves will have increased some sixteen-fold to approximately 50 million boe as at 1 January 2018 and the strength and depth of the Company will have been transformed by combining the Company's skills with those of the BP employees joining us. Production is projected to increase significantly, with potential for further increases, and the Company's financial position is expected to increase commensurately.

Following completion of the transaction, Serica's production will be predominantly gas, with the Rhum and Bruce fields alone accounting for up to 5% of total UK gas production. At a time of rising political tensions and limited UK gas storage capacity this focus on gas should also provide a strong underpinning for Serica.

The Company had a very strong finish to what was an excellent year.

Whilst there will undoubtedly be challenges ahead I am very optimistic about the Company's future and its ability to consolidate our recent acquisition and build on the platform that we have now created. Our future plans include organic growth, developing the position we will have in four North Sea producing fields as well as developing our Columbus interest and commencing an exploration programme with the Rowallan well whilst we review options for our interests in Namibia and Ireland. However, we will also continue to seek ways in which we can add new assets through selective acquisition to complement our strong production base and build a robust and exciting portfolio with further potential for value-generating growth.

In summary, I am delighted with the positive outcome which has resulted from the skills and focus of Serica's team and a considerable amount of effort on their part. I would like to thank them on shareholders' behalf, welcome all newcomers to the Company and look forward to an exciting period ahead.

#### **Antony Craven Walker** Executive Chairman

9 April 2018



## CHIEF EXECUTIVE OFFICER'S REPORT

2017 was a landmark year for Serica, delivering our highest profit to date and providing us with a platform to grow further.

Building on a strong set of financial results, the announcement of the BKR Assets acquisition in late November rounded off an excellent year. We believe that the UK North Sea, where there are strategic benefits for Serica, will continue to provide new opportunities to grow the business and add shareholder value.

Net production of 722,000 boe (2016 – 597,000 boe) and operating profits of US\$14.1 million (2016 – US\$3.4 million) represent Serica's strongest annual performance to-date even though wax control in the condensate export pipeline restricted Erskine second half volumes. The year also saw the announcement of the BKR Assets acquisition and significant progress on bringing Columbus to a development decision.

The problems with a wax build-up in the Lomond to Everest condensate export line have deferred production from Erskine but it is expected that this production will be recovered once the pipeline restrictions have been cleared. Erskine partners' focus has therefore been placed on resolving the restrictions that have been preventing delivery of the field's full capability. A long-term solution has been sanctioned and work on this has commenced alongside the ongoing efforts to clear the build-up.

The capability of the Erskine reservoir and wells continues to outperform the projections that Serica made when the asset was first acquired. Estimated remaining 2P reserves at 1 January 2018 of 3.1 million boe net to Serica compare to an estimated 3.3 million boe when Serica first acquired the field interest in mid-2015 even though 1.9 million boe net to Serica have been produced during the intervening period. When not subject to external restrictions, the field has demonstrated an ability to sustain production at rates around 3,000 boe per day net to Serica.

The acquisition of the BP interests in the BKR Assets will provide Serica with the opportunity to build on the experience gained from Erskine in order to move forward as a production operator. I have been tremendously impressed with the professionalism and enthusiasm of the BP staff that will be transferring to Serica and I look forward to welcoming these staff as well as our new recruits into our new operational headquarters which will be opened in Aberdeen in the second half of 2018.

Meanwhile, we are pleased to confirm that Serica and the other Columbus partners have notified the Oil and Gas Authority ("OGA") of a selected offtake route for the Columbus field development. This is discussed in more detail below and in the Operations Report. We now look forward to working with our partners and infrastructure owners to develop and submit a Field Development Plan ("FDP") to the OGA for Columbus, targeted for mid-year.

Serica remains committed to exploration and the forthcoming Rowallan well, on which Serica is fully carried, is one of the few significant UK exploration wells due to be drilled in 2018 targeting gross reserves over 100 million boe. Elsewhere in the UK Continental Shelf ("UKCS") Serica is looking to grow its exploration portfolio and has participated in three applications for new licences in the UKCS 30th Offshore Licensing Round.

Industry activity in both Ireland and Namibia is showing strong signs of recovery as oil prices recover from the lows seen in 2015-16; this is expected to enhance our ongoing efforts to secure drilling partners in these areas. Net production of 722,000 boe and operating profit of US\$14.1 million represents Serica's strongest annual performance to-date.

#### Erskine

During the first five months of 2017 Serica's primary asset, the Erskine field, delivered a particularly strong performance with production averaging 3,100 boe per day net to the Company. This was followed by a period when wax build-up in the Lomond to Everest condensate export line restricted rates through June and July leading into a two-month field shut-in as a planned August maintenance programme extended into September for additional wax management processes and repairs to a Lomond caisson. The recommencement of production in late September brought a further period of steady production, averaging close to 2,500 boe per day net, until an unplanned outage of the Forties Pipeline System ("FPS") on 11 December shut-in Erskine along with approximately 80 other North Sea production platforms.

Though frustrating not to have been able to maintain Erskine early year performance, Serica's net share of production for 2017 still averaged close to 2,000 boe per day, delivered at improving oil and gas prices, and generating profit before tax of US\$10.8 million compared to US\$3.3 million for 2016. It should also be emphasised that output restrictions during 2017 were almost entirely related to the oil offtake pipelines.

The FPS interruption was a rare event which the operator, Ineos FPS, was quick to address given the strategic importance of this line which transports to shore over 40% of total UK oil production. However, the wax build-up in the Lomond to Everest condensate export line has been a recurring challenge and, as already reported, has caused a further interruption to Erskine production in early 2018. Response to-date has been to manage the problem through rate control, periodic soaking of the line with solvents and pigging. However, pigging programmes have historically been limited due to the risk of full blockage.



#### CHIEF EXECUTIVE OFFICER'S REPORT CONTINUED



New Lomond operator, Chrysaor Holdings Limited, after reviewing the various wax management measures employed in recent years, has concluded that the best long-term solution is to bypass the area of wax build-up by replacing a 26 km section of line, a proposal that Serica fully supports. A clean line will allow full and regular pigging right from the start thus preventing the wax build-up that has proved so difficult to remove. Serica's share of the cost is comparable to some 40 days of Serica's field revenues. Equipment procurement has commenced and the installation is expected to be completed in Q3 2018.

So, although field production is again being curtailed during early 2018, Serica has confidence that the bypass solution will assist delivery of full field potential in future years and pay for itself many times over. In the meantime, the Lomond operator continues to make every effort to clear the blockage with further equipment currently being mobilised.

#### **BKR Asset acquisition**

Since the 2015 acquisition of an interest in the producing Erskine field, Serica's management has been seeking additional North Sea production interests. In addition to diversifying risk away from a single revenue stream, this would also assist in accelerating and fully exploiting the value of Serica's UK North Sea ringfence tax losses. It has taken considerable time and patience to deliver the right deal but we believe the structure of the BKR transaction

allows Serica to achieve further transformation whilst managing downside risk and avoiding excessive dilution or leverage.

As the deal also brings operating responsibilities, the transition phase will necessarily be of sufficient duration to allow the Company to put in place systems and resources and obtain the necessary consents. This work is progressing well, the consultation phase for over 110 staff transferring from BP is almost complete, recruitment for additional positions is underway, new offices have been identified in Aberdeen and the Company is working with BP, the OGA and field partners to ensure a safe and ordered transition. Completion is targeted for late Q3 2018.

During Q1 2018, BKR production has remained strong, routinely exceeding 20,000 boe per day net to BP. However interruptions for the FPS shut-in and the recent severe weather conditions in the North Sea mean that in Q1 2018 the average production was 16,000 boe per day net to BP. Importantly, Ofgem has recently approved the raising of the National Transmission System ("NTS") entry specification for  $CO_2$  content of gas delivered at the St Fergus Gas Terminal to 5.5mol%  $CO_2$  largely eliminating the need for costly blending gas required up to now to offset the relatively higher  $CO_2$  content of Rhum gas.

BP has entered into a contract for a rig to carry out the re-entry and re-completion of the previously drilled (but

not yet producing) Rhum R3 well. Operations are expected to commence in May this year. The well is already connected to the necessary infrastructure and it is expected that production will commence before the year-end.

Under the terms of the SPA, Serica will benefit from a 40% share of 2018 net cashflow from the acquired assets rising on a stepped basis to 100% in 2022. The amount generated in the period up to completion, adjusted for notional tax, will be offset against the £12.8 million consideration due at completion. At current production volumes and sales prices, this is expected to exceed the initial consideration delivering a net cash receipt to Serica.

#### Columbus

Under the extension terms of the Columbus licences, Serica and its partners in the Columbus field were required to notify the OGA by 31 March 2018 of the choice of an offtake route and to submit an FDP by 30 June 2018. Work has concluded on the evaluation of two potential offtake routes for Columbus production and the Columbus partners have selected the Shearwater hub as providing the optimum export route for Columbus gas and liquids. This selection is contingent on a near-term commitment being made by the Arran field partners to the construction of a pipeline from the Arran field to Shearwater passing near the Columbus field with appropriate tie-in points. The OGA has been informed of the decision and Serica has commenced the preparation of the field development plan which is intended to be ready for submission by mid-2018.

#### **Exploration**

The Rowallan well, will be Serica's first exploration well since 2014 and our 15% fully carried interest brings significant potential with an independently assessed 19.7 mmboe of P50 Prospective Resources net to Serica. A tender process is underway to contract a drilling rig to commence drilling of the exploration well in H2 2018. Though Serica has been careful to manage its exploration commitments during the industry downturn, this well, targeting material hydrocarbon volumes, is close to infrastructure within the general Erskine/Lomond area making it a strong candidate for early development should the well prove successful and will be drilled at no cost to Serica.

Serica intends to continue targeting exploration opportunities where an attractive balance can be struck between financial commitment and risked commercial return and has participated in three applications for new licences in the UKCS 30th Offshore Licensing Round.

#### **Further Opportunities**

Though the main effort must necessarily be directed towards preparing for BKR operations and completing the transaction with BP, Serica will continue to look for opportunities to build the Company and deliver further shareholder value. As the time taken to deliver the BKR opportunity demonstrates, it requires patience to achieve this but we believe that Company progress to date provides a sound platform from which to further build our upstream business.

#### Mitch Flegg

Chief Executive Officer

9 April 2018



Pre tax profit to Serica from its share in Erskine gas field



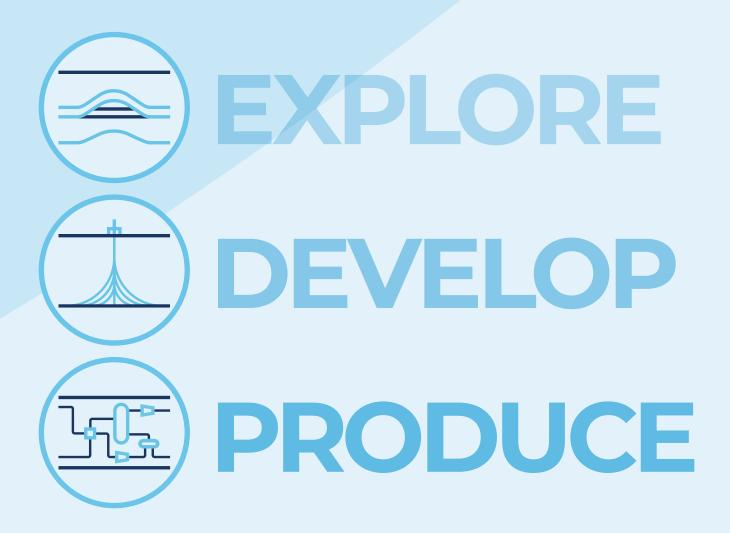
**Profit after tax** 

19.7<sub>mmboe</sub>

of P50 Prospective Resources net to Serica from fully-carried Rowallan exploration well

#### **ASSET**

## **PORTFOLIO**



Serica is a British-based independent upstream oil and gas company with operations centred on the UK North Sea where we have the full range of exploration, development and production assets.

We believe that the UK North Sea, where there are strategic benefits for Serica, will continue to provide new opportunities to grow the business and add shareholder value.



#### **BKR ASSET**

## **ACQUISITION**

# On 21 November 2017 Serica announced that it had reached agreement to conditionally acquire the BKR Assets from BP.

The BKR Assets comprise of BP's interests in the Bruce, Keith and Rhum fields (36%, 34.83% and 50% respectively) in the North Sea along with associated oil and gas infrastructure. BP is retaining a 1% interest in the Bruce field. Subject to completion, Serica will also become the operator of the BKR Assets and the Directors anticipate that approximately 110 BP employees will be transferred to Serica with additional employees currently being recruited.

The consideration being paid to BP, comprises:

- an initial consideration of £12.8 million payable on completion to be adjusted for working capital calculated from an effective date of 1 January 2018;
- a further contingent amount of up to £16 million dependent on the Rhum R3
   Well (the third well on the Rhum field) achieving a specified minimum production threshold for 90 days during the first year following completion of the workover of the well, anticipated to take place in the summer of 2018;
- an additional contingent consideration of up to £23.1 million in aggregate payable in three instalments of up to approximately £7.7 million each in respect of 2019, 2020 and 2021 if the Rhum field production volumes and sales prices meet or exceed certain agreed levels. The amounts payable will be reduced if Rhum field production and the price achieved for sales of Rhum gas do not meet the agreed levels;
- deferred cash consideration calculated as a percentage (60% in 2018, 50% in 2019 and 40% in each of 2020 and 2021) of the pre-tax net cash flows resulting from BP's interests in the BKR Assets from 2018 through to 2021;
- deferred consideration equal to 30% of BP's retained share of future decommissioning costs, reduced by the tax relief BP receives on such costs; and
- deferred consideration equal to 90% of Serica's share of the realised value of oil
  in the Bruce pipeline at the end of field life.

The deferred and contingent cash consideration is expected to be financed from the expected cash flow from the BKR Assets.

BP will retain liability for all the costs of decommissioning facilities, including wells existing at completion relating to the BKR Assets. Serica will pay for the costs of decommissioning new facilities.

As part of the acquisition, Serica has entered into product sales agreements with certain BP entities to off-take Serica's share of production of gas, oil and natural gas liquids from the BKR Assets on market terms. In addition, BP Gas has agreed to provide Serica with a prepayment facility of up to £16 million to provide for drawings to cover the cost of gas price hedging instruments which have been purchased by Serica in conjunction with signing the acquisition agreement and, if required, the initial consideration.





#### **REVIEW OF OPERATIONS**

#### Production

## Central North Sea: Erskine Field – Blocks 23/26a (Area B) and 23/26b (Area B), Serica 18%

All of Serica's 2017 production came from its 18% interest in Erskine, a gas and condensate field located in the UK Central North Sea. Serica's co-venturers are Chevron, 50% (operator), and Chrysaor Holdings Limited, 32% as of November 2017. Erskine fluids are processed and exported via the Lomond platform, which is 100% owned and operated by Chrysaor Holdings Limited.

An updated independent audit of the Erskine field confirmed Serica's share of estimated proven plus probable reserves at 3.1 million boe as of 1 January 2018.


Production for 2017 averaged 1,976 boe per day net to Serica. Between 1 January and 31 May 2017, production was excellent, with a net average of 3,100 boe per day and peaking at over 4,100 boe per day net. This was achieved through high uptime performance from export facilities and good performance from the Erskine wells. During June and July, production was reduced by approximately 50% to regulate wax deposition in the condensate export pipeline and some wax treatment procedures were carried out.

A planned maintenance programme on the Lomond platform took place in August, coinciding with maintenance activities at the FPS. The operator also took the opportunity to undertake a chemical clean of the condensate export pipeline to treat wax deposits. Production restart was delayed as the operator of FPS imposed a restriction on production from the field, in order to manage the specialist fluids used in the wax treatment process.

Erskine was brought back into production on 22 September and rates net to Serica were gradually increased to over 2,500 boe per day, achieved with only three out of five wells producing. During the following months, further chemical and mechanical processes were carried out to maintain flow down the export pipeline.

In early December, the FPS, the export route for Erskine condensate, was shut in due to a hairline crack found in an onshore section of pipe. This impacted production for much of December and Erskine re-start occurred in early January 2018. However later in January during routine pipeline cleaning operations of the Lomond to Erskine condensate export pipeline, a blockage occurred in the pipeline. The operator of this pipeline is continuing to clear this wax build up.

Serica is working with the operators of Erskine and Lomond to implement long-term solutions to improve uptime of the export facilities and return to performance levels seen at the beginning of 2017.



## Development

## Central North Sea: Columbus Field – Blocks 23/16f and 23/21a (part), Serica 50%


The Columbus gas condensate field is located in close proximity to the Lomond platform, which is the offtake route for production from Serica's Erskine producing interest. Serica is Columbus field operator with partners EOG Resources United Kingdom Limited (25%) and Endeavour Energy UK Limited (25%). The field is located in the Eastern Central Graben, UK Central North Sea and the reservoir is located within the Earties Sandstone

The Columbus field has been appraised with four wells and is planned to be developed with a single production well. Serica is currently working towards a full field development plan for submission to the OGA by mid-2018 with a view to commencing development work before the end of 2018. First gas is currently targeted for 2021.

During 2017, Serica pursued two alternative development options for Columbus. One option was to drill a subsea well into Columbus and connect it to a proposed pipeline between the nearby Arran field and the Shearwater platform. The alternative option was to drill an extended-reach development well into Columbus directly from the Lomond platform, located 5 km away. The economic benefits of both options were very similar.

Under the extension terms of the Columbus licences, Serica and its partners in the Columbus field were required to notify the OGA by 31 March 2018 of the choice of an offtake route and to submit an FDP by 30 June 2018.

Serica has informed the OGA that it will prepare an FDP to develop Columbus by tying a subsea well into the pipeline proposed to be laid between Arran and Shearwater. Under this option, Arran and Columbus fluids will combine in the new pipeline and be produced together over the Shearwater processing facilities via an existing riser onto the Shearwater platform. Although the expected first gas date would be around a year later than the Lomond alternative, the overall capital costs under this option are lower. The Columbus partners will now work with the operator of the Arran field and the operator of the Shearwater platform and move forward with a Columbus FDP, to be submitted by end of Q2 2018, the timing requested by the OGA.



Columbus development plan.

Final commitment to this offtake route and submission of an FDP in the timetable required by the OGA is, however, dependent upon the Arran field owners committing to development of the Arran field in the timeframe prescribed by the OGA. If the Arran development does not proceed as planned, Columbus cannot be developed through Shearwater on a standalone basis. The selection of this route has been made conditional on that decision being made to the satisfaction of Serica. Therefore, discussions on commercial arrangements will continue with the Lomond field operator, in the event that the Shearwater option does not mature in the requisite time frame. The Lomond option has been engineered in detail and is capable of being fully implemented.

A CPR carried out in 2017 estimates net 2C contingent resources to Serica on the Columbus field to be 6.7 mmboe. Once the FDP is submitted, Columbus contingent resources will be redefined as reserves, based on the economic cut off for the selected development.

#### **REVIEW OF OPERATIONS CONTINUED**

## Exploration

#### Central North Sea: Rowallan Prospect - Block 22/19c, Serica 15%

Block 22/19c is located in the Central North Sea, around 20 km west of the Columbus field. It contains the Rowallan Prospect comprising potential condensate targets in the Triassic Skagerrak and the Middle Jurassic Pentland formations. Serica's partners comprise ENI UK Limited (operator – 40%), JX Nippon Exploration and Production (U.K.) Limited (25%) and Mitsui E&P UK Limited (20%).

Well preparations for the Rowallan Prospect are underway, with spending on a site survey and long-lead items approved by partners for 2017. A vessel was deployed in December 2017 to complete a site survey in preparation for the drilling of a well in the second half of 2018 and the operator, ENI UK Limited, is now conducting a tendering process to contract a rig to drill the well. The prospect is located within Serica's core Central North Sea area, close to Erskine and Columbus. Serica is fully carried on all costs for a well on this high pressure, high temperature prospect.

A Serica CPR carried out in 2017 estimated the net P50 Prospective Resources to Serica on the Rowallan Prospect to be 19.7 mmboe.

## East Irish Sea: Doyle Prospect - Blocks 113/22a, 113/26b and 113/27c, Serica 20%

Serica held a 20% non-operated interest in Blocks 113/26b and 113/27c in partnership with Zennor Petroleum. Zennor were unable to secure a partner prior to the licence termination date of 30 April 2017 and, as a result, these blocks were relinquished in Q2 2017. The licence to the north over Block 113/27c was relinquished in December 2017.

#### Ireland

## Rockall Basin: Frontier Exploration Licences 1/09 and 4/13, Serica 100%

Serica secured a two-year extension on Licence 4/13 up to the end of November 2018. The licence contains structural prospects Aghla Beg and Aghla More and the overlying stratigraphic prospect Derryveagh. During 2017, Serica completed a process to enhance the 3D seismic data over the prospects which has enabled the identification of a fractured basement play within the Aghla Beg prospect. This work has also shown Aghla More to be relatively unfractured and so strengthens the interpretation that it comprises a clastic sedimentary section comparable to nearby Dooish discovery.

Serica estimates P50 Prospective Resources for these stacked prospects to be in the order of 4Tcf of gas and 250 million barrels of condensate.

Serica secured an extension of Licence 1/09 to January 2019. Licence 1/09 contains a large, clearly defined structural prospect, which is also analogous to the Dooish discovery. Serica is seeking a partner to drill a well in one or both of blocks 1/09 and 4/13.

#### Slyne Basin: Frontier Exploration Licence 1/06, Serica 100%

Serica increased its equity from 50% to 100% following the withdrawal of DEA from the licence and secured an extension on licence 1/06 until November 2018 to further explore the potential first identified through the Bandon oil discovery drilled by Serica on the licence in 2009. Serica has completed a study to investigate the quality of oil that could be expected in the Boyne prospect located on the licence. Results indicate that oil would be over 30 PI, significantly lighter than that discovered in the Bandon well and capable of producing without assistance.

Serica is seeking to identify a farm-in partner to drill the Boyne oil prospect and take advantage of current low drilling and development costs. In the event of a commercial discovery, a swift development could be implemented to achieve an early first oil date.

#### Namibia

## Luderitz Basin: Blocks 2512A, 2513A, 2513B and 2612A (part), Serica 85%

Serica has progressed to the first renewal period of the licence, running until the end of 2018. This licence period does not include a commitment to drill a well. The excellent 3D seismic data acquired in a major seismic programme operated by Serica, has identified giant carbonate prospects as well as large, more conventional Cretaceous fan prospects supported by seismic anomalies. Serica plans to work on identifying more prospects supported by the latest seismic visualisation techniques as well as seeking a partner.

#### Morocco

#### Sidi Moussa Licence: Serica 5%

Serica held 5% working interest and has withdrawn from the licence. The licence operator was previously considering a second well, in which Serica retained a back-in option, but decided to seek to undertake an alternative work programme. In view of this decision, the materiality of a 5% interest to Serica and in line with Serica's view of the costs and benefits of retaining an interest, Serica elected to withdraw in October 2017.

## **LICENCE HOLDINGS**

The following table summarises the Group's licences as at 31 December 2017.

Block(s)	Description	Role	% at 31/12/17	Location
UK				
22/19c	Exploration	Non-operator	15%	Central North Sea
23/16f, 23/21a (part)	Columbus Field - Development planned	Operator	50%	Central North Sea
23/26a, 23/26b	Erskine Field - Production	Non-operator	18%	Central North Sea
Ireland				
27/4 (part)	Exploration	Operator	100%	Slyne Basin
27/5 (part)	Exploration	Operator	100%	Slyne Basin
27/9 (part)	Exploration	Operator	100%	Slyne Basin
5/17 (part)	Exploration	Operator	100%	Rockall Basin
5/18	Exploration	Operator	100%	Rockall Basin
5/22 (part)	Exploration	Operator	100%	Rockall Basin
5/23 (part)	Exploration	Operator	100%	Rockall Basin
5/27 (part)	Exploration	Operator	100%	Rockall Basin
5/28 (part)	Exploration	Operator	100%	Rockall Basin
11/10	Exploration	Operator	100%	Rockall Basin
11/15	Exploration	Operator	100%	Rockall Basin
12/1 (part)	Exploration	Operator	100%	Rockall Basin
12/6	Exploration	Operator	100%	Rockall Basin
12/11 (part)	Exploration	Operator	100%	Rockall Basin
Namibia				
2512A	Exploration	Operator	85%	Luderitz Basin
2513A	Exploration	Operator	85%	Luderitz Basin
2513B	Exploration	Operator	85%	Luderitz Basin
2612A (part)	Exploration	Operator	85%	Luderitz Basin

#### **FINANCIAL REVIEW**

Group profit after tax of US\$17.1 million for 2017 compares to a profit after tax of US\$10.8 million for 2016. Results for 2016 were adversely impacted by a six-month Erskine field shut-in running from March until August of that year.

#### **BKR Asset acquisition**

Details of the proposed acquisition, announced on 21 November 2017, of the BKR Assets from BP are covered above. The deal has an effective date of 1 January 2018 and completion of the acquisition is expected to take place in late Q3 2018. Although the most significant accounting aspects of the transaction will apply at the date of completion, under the prepayment facility arranged with BP Gas and dated 21 November 2017, BP Gas agreed to provide for drawings to cover the initial consideration and cost of premiums payable for gas price puts (hedging instruments which set a floor price for certain volumes of gas production from the BKR assets) which have been purchased by Serica in conjunction with signing the acquisition agreement.

#### Results from operations

#### Income statement - continuing operations

Serica generated a gross profit of US\$19.3 million in 2017 from its Erskine field operations. The 2016 comparative gross profit of US\$6.6 million reflected performance impacted by a six-month field shut-in. Serica's 18% field interest generated net combined liquids and gas production of 722,000 boe in 2017 compared to 597,000 boe for 2016.

#### Sales revenues

The Company currently generates all its sales revenue from the Erskine field. Revenue is earned from oil, gas and NGL product streams. Serica's condensate allocation is sold as Forties crude oil. All products are sold at monthly average spot prices for the respective products. The Brent oil benchmark averaged over US\$54 per barrel in 2017 (2016: average of US\$45 per barrel) whilst UK NBP gas prices averaged approximately 42 pence per therm across the 2017 period (2016: average of 35 pence per therm).

Erskine field production averaged 1,976 boe per day net to Serica in 2017 (2016: 1,636 boe per day net). Net gas production averaged 6.3 mmscf per day during 2017 (2016: 5.0 mmscf per day), whilst condensate production averaged 931 barrels per day (2016: 800 barrels per day).

Sales revenues in 2017 from lifted barrels of oil were US\$17.2 million (2016: US\$11.1 million) at an average realised price of US\$53.2 per barrel (2016: US\$42.1 per barrel). Associated NGL products earned additional revenue of US\$0.4 million (2016: US\$0.3 million).

Sales revenues in 2017 were offset by a US\$1.2 million charge (2016: US\$0.5 million credit) reflecting the movement from a combined liquids underlift position at 31 December 2016 to an overlift position at 31 December 2017 (2016: movement from overlift position at 31 December 2015 to underlift position at 31 December 2016).

The 2017 gas production was sold at prices averaging U\$\$5.4 per mscf (2016: U\$\$4.6 per mscf) and generated U\$\$12.5 million (2016: U\$\$8.4 million) of revenue net to Serica. A gas sales contract, under which Serica supplied approximately one quarter of its Erskine gas production at relatively low contract prices (approximately 30 pence per therm in the 2015/6 contract year), terminated on 30 September 2016.

Three NGL products (Propane, Butane and Naphtha) are derived from associated gas production and contributed revenue of US\$3.1 million (2016: US\$1.2 million) net to Serica.

#### Cost of sales and depletion charges

Cost of sales is driven by production from the Erskine field and comprises field operating costs and a depletion charge against the asset's net book amount.

The overall 2017 charge of US\$12.7 million (2016: US\$14.9 million) comprised direct field operating costs of US\$11.0 million (2016: US\$13.6 million) and non-cash depletion of US\$1.7 million (2016: US\$1.3 million). Serica's operating costs including transportation and processing were around US\$15 per boe during 2017, averaging well below 2016 levels of US\$23 per boe, which were adversely affected by the shut-in. The most significant elements of the field operating costs are as follows: Erskine's contribution to the running costs of the Lomond facilities, standalone Erskine field operating costs, other transportation costs for use of the FPS and CATS pipelines, and charges for any necessary surface or sub-surface maintenance work. Significant operational expenditure continues during periods of field shut-in when no revenue is earned.

The US\$2.6 million decrease in field operating costs from 2016 to 2017 is largely due to lower overall contributions by Erskine to Lomond facilities operating costs, arising from cost savings generated by the Lomond operator. The 2016 expense also included an agreed level of contribution from the Erskine partners to the exceptional costs incurred by the Lomond operator to resolve a Lomond to Everest pipeline blockage. Operating costs are billed in £ and, with the average £/US\$ exchange rate falling from 1.36 in 2016 to 1.29 in 2017, the reported US\$ equivalent figures have reduced accordingly in 2017.

Depletion charges principally represent the costs of Erskine acquisition spread over the estimated remaining commercial life of the field on a unit of production basis.

#### Other expenses and income

The Company generated a profit before tax from continuing operations of US\$10.8 million for 2017 compared to a profit before tax of US\$3.3 million for 2016.

Other expenditure of US\$1.4 million in 2017 (2016: US\$0.1 million) represented hedging premium, including unrealised hedging losses of US\$1.1 million, net of gains.

Pre-licence expenditure of US\$0.3 million for 2017 has increased slightly from the 2016 charge of US\$0.2 million. Pre-licence costs included direct costs and allocated general administrative costs incurred on oil and gas activities prior to the award of licences, concessions or exploration rights.

The Exploration and Evaluation ('E&E') asset impairment charge of US\$1.6 million in 2017 (2016: US\$0.1 million) comprised US\$1.5 million of asset write-offs from the relinquished Doyle block in the UK and minor asset write-offs from licences in Morocco and the UK.

Administrative expenses of US\$2.2 million for 2017 increased slightly from US\$2.1 million in 2016.

#### Foreign exchange

Serica retains certain non-US\$ cash holdings and other financial instruments relating to its operations. The US\$ value of these may fluctuate from time to time causing reported foreign exchange gains and losses.

Foreign exchange gains of US\$0.5 million for 2017 (2016: US\$0.6 million charge) largely reflect an increase in the reported US\$ equivalent of £ cash balances caused by the strengthening of £ against the US\$ during 2017. Unrealised gains on the revaluation of £ cash balances have been partially offset by realised losses on settlement of significant £ creditors.

#### Other

Significant transaction costs of US\$3.4 million were expensed in 2017 on the proposed acquisition, announced on 21 November 2017, of the BKR Assets from BP. These were largely incurred on the negotiation and documentation of the transaction and on the AIM Admission Document published on 30 November 2017. It also included other consultancy and advisor fees arising throughout the process.

Finance costs of US\$0.1 million were incurred in 2017 (2016: US\$0.2 million) largely comprising the interest accruing on the liability payable to BP relating to the Erskine acquisition.

Serica's significant UK ring fence tax losses brought forward have been applied to fully shelter Erskine net income from tax payments and are expected to be sufficient to cover future income from the field leaving a surplus available that can be applied to revenues from BKR Asset acquisition after completion. The Group held approximately US\$146 million of UK ring fence tax losses as at 31 December 2017.

The deferred taxation credit of US\$6.3 million (2016: US\$7.5 million) arose from the recognition of a corresponding deferred tax asset from historic tax losses expected to be utilised from future Erskine field profits.

#### Income statement - discontinued operations

Following the cessation of production and the decommissioning of the Kambuna field facilities in Indonesia in the second half of 2013, the financial results of the Kambuna field business segment are disclosed within 'discontinued operations' in the financial statements and separate from the results of the retained core business segments.

This discontinued operation loss of US\$8,000 in 2016 comprised the final charge recorded against this operation.

#### **Balance Sheet**

During 2017, the total carrying value of investments in E&E assets increased by US\$0.2 million from US\$53.2 million to US\$53.4 million. This increase consisted of US\$1.8 million of additions in the year largely offset by US\$1.6 million of E&E asset write-offs. In the UK, US\$0.8 million was incurred on the Columbus development and other exploration licences. In Ireland, US\$0.4 million was incurred on exploration work on the Rockall licences and US\$0.3 million on the Slyne interest. In Africa, US\$0.3 million was incurred in respect of the Luderitz basin licence interests in Namibia.

The property, plant and equipment balance of US\$7.6 million as at 31 December 2017 (2016: US\$9.1 million) comprises the net book amount of the Erskine asset acquisition costs capitalised on completion of the transaction net of depletion charges to date.

Trade and other receivables at 31 December 2017 totalled US\$2.3 million, a decrease of US\$4.5 million from the 2016 balance of US\$6.8 million. The 2017 balance includes US\$1.2 million (2016: US\$4.3 million) from December oil, gas and NGL sales earned from the Erskine field.

The financial asset of US\$2.7 million reflects the fair value as at 31 December 2017 of a prepayment for gas put options covering production volumes through 2018 to 1H 2020, purchased in conjunction with signing the BKR Assets acquisition agreement (2016: US\$nil).

#### FINANCIAL REVIEW CONTINUED

Cash and cash equivalents, and short-term deposits, increased from US\$16.6 million to US\$34.0 million during the year. Operating cash inflows from net Erskine field sales were generated in 2017 providing a strong cash build for the Company in the year. The Company also paid the third US\$2.8 million tranche of Erskine consideration to BP and significant corporate costs arising from the BKR Assets acquisition. Other cash outflows were incurred on E&E assets across the portfolio in the UK, Ireland and Namibia, ongoing administrative costs and corporate activity.

Short-term trade and other payables totalled US\$7.8 million at 31 December 2017 (2016: US\$5.9 million). This balance comprises the US\$3.0 million (including accrued interest) final tranche of Erskine consideration payable to BP on 1 July 2018, US\$1.5 million of liabilities associated with the BKR Assets acquisition, capital and operational liabilities for the Erskine interest, a US\$0.8 million non-cash overlift liability reflecting the combined year end liquids overlift position (2016: US\$0.4 million underlift classified as an asset within trade and other receivables) and other creditors and accruals for E&E asset, corporate and administrative expenditure.

Provisions of US\$2.7 million comprise current (US\$2.2 million) and non-current (US\$0.5 million) components of an estimate for certain contingent payments related to savings in field operating costs that may be made to BP under the terms of the Erskine acquisition.

Long-term financial liabilities of US\$3.8 million as at 31 December 2017 comprise drawings under the BKR prepayment facility. These cover the up-front premium cost of gas price puts purchased in conjunction with signing the BKR Assets acquisition agreement. The prepayment facility carries interest at one-month LIBOR plus 4.5% per annum compounded monthly and added to the outstanding amount and has a maximum duration of three years from initial drawings. Repayments will commence six months after completion and be based on 35% of Serica's retained share of gas sales revenues from the BKR Assets including any price related hedging gains and after deduction of those proportions due to BP under the Net Cash Flow Sharing Deed

Long-term liabilities of US\$2.9 million as at 31 December 2016 comprised the final tranche of Erskine consideration payable to BP on 1 July 2018.

Serica's share of estimated decommissioning costs relating to its 18% Erskine field interest will be met by BP up to a level of £31.3 million, adjusted for inflation, with Serica being responsible for any costs beyond that. No provision for decommissioning liabilities for the Erskine field is recorded at 31 December 2017 as the Company's current estimate for such costs is under the level to be funded by BP.

#### Cash balances and future commitments

## Current cash position, capital expenditure commitments and other obligations

At 31 December 2017, the Group held cash and cash equivalents, and term deposits of US\$34.0 million. Cash and term deposits had reduced to US\$33.0 million by 6 April 2018, including cash receipts in respect of approximately 35,000 barrels of oil overlift that will be adjusted for during Q2 2018.

At 31 December 2017, the Group held put options covering 2018, 2019 and 1H 2020 daily volumes of 230,000, 240,000 and 160,000 therms of gas per day respectively, at floor prices of 35 pence per therm.

At 31 December 2017, in addition to the gas price puts referred to above, the Group held put options covering Q1 2018 daily volumes of 900 barrels of oil per day at a floor price of US\$55 per barrel.

#### Erskine field commitments

Net revenues from the Erskine field are expected to cover ongoing field expenditures as well as the remaining tranche of US\$2.8 million (before interest) cash consideration payable to BP on or before 1 July 2018.

Management believes there are sufficient resources to meet the current committed programme for 2018 but remains conscious that a single field income stream exposes it to operational and infrastructure risks and the consequent need for adequate working capital to cover associated fluctuations in revenue. The field has a history of intermittent production performance and operational expenditure continues during periods of field shut-down when no revenue is earned. Completion of the BKR Assets acquisition will diversify the Group's sources of revenue.

#### Non-Erskine commitments

The Group has no significant exploration commitments.

Progress towards the Columbus development continues with a target to compile a Field Development Plan by mid-2018. Financing plans for the project will be worked in conjunction with the FDP submission.

#### Other

#### Asset values and Impairment

At 31 December 2017, Serica's market capitalisation stood at US\$298.8 million (£221.5 million), based upon a share price of £0.84, which exceeded the net asset value at that date of US\$102.3 million. By 6 April 2018 the Company's market capitalisation had decreased to US\$241.6 million (£171.4 million). Management has conducted a thorough review of the carrying value of the Group's assets and determined that no significant writedowns were required.

#### **Business Risk and Uncertainties**

Serica, like all companies in the oil and gas industry, operates in an environment subject to inherent risks and uncertainties. The Board regularly considers the principal risks to which the Group is exposed and monitors any agreed mitigating actions. The overall strategy for the protection of shareholder value against these risks is to retain a broad portfolio of assets with varied risk/ reward profiles, to apply prudent industry practice in all operations, to carry insurance where available and cost effective, and to retain adequate working capital.

The principal risks currently recognised and the mitigating actions taken by the management are as follows:

**Investment Returns:** Management seeks to raise funds and then to generate shareholder returns though investment in a portfolio of exploration, development and producing acreage leading to the discovery and exploitation of commercial reserves. Delivery of this business model carries a number of key risks.

Risk	Mitigation
Market support may be eroded obstructing fundraising and lowering the share price	Management regularly communicates its strategy to shareholders
	Focus is placed on building an asset portfolio capable of delivering regular news flow and offering continuing prospectivity
Management's decisions on capital allocation may not deliver the expected successful outcomes	Rigorous analysis is conducted of all investment proposals
	Investments are spread over a range of areas and risk profiles
Each asset carries its own risk profile and no outcome can be certain	Management aims to avoid over-exposure to individual assets and to identify the associated risks objectively

**Operations:** Operations may not go according to plan leading to damage, pollution, cost overruns or poor outcomes.

Risk	Mitigation
The Group's income is currently derived from a single producing field	Efforts are underway to add to producing assets with a major acquisition in progress
	Management places a priority on building and retaining sufficient working capital
Individual wells may not deliver recoverable oil and gas reserves	Thorough pre-drill evaluations are conducted to identify the risk/reward balance
	Exposure is selectively mitigated through farm-out

## FINANCIAL REVIEW CONTINUED

Risk	Mitigation
Wells may blow out or equipment may fail causing environmental damage and delays	The Group retains fully trained and experienced personnel
	The planning process involves risk identification and establishment of mitigation measures
	Emphasis is placed on engaging experienced contractors
	Appropriate insurances are retained
Operations may take far longer or cost more than	Management applies rigorous budget control
expected	Adequate working capital is retained to cover reasonable eventualities
Production may be interrupted generating significant revenue loss	Business interruption cover will be considered when appropriate
Offtake routes may depend upon a series of facilities and pipelines requiring a balance of throughput from a number of different fields	The Group aims to diversify its sources of income when suitable opportunities can be identified
Resource estimates may be misleading and exceed	The Group deploys qualified personnel
actual reserves recovered	Regular third-party reports are commissioned
	A prudent range of possible outcomes are considered within the planning process

**Personnel:** The Group relies upon a pool of experienced and motivated personnel to identify and execute successful investment strategies

Risk	Mitigation
Key personnel may be lost to other companies	The Remuneration Committee regularly evaluates incentivisation schemes to ensure they remain competitive
	The Group seeks to build depth of experience in all key functions to ensure continuity
Personal safety may be at risk in demanding operating environments, typically offshore	A culture of safety is encouraged throughout the organisation
	Responsible personnel are designated at all appropriate levels
	The Group maintains up-to-date emergency response resources and procedures
	Insurance cover is carried in accordance with industry best practice
Staff and representatives may find themselves exposed to bribery and corrupt practices	Group policies and procedures are communicated to personnel regularly
	Management reviews all significant contracts and relationships with agents and governments

**Commercial environment:** World and regional markets continue to be volatile with fluctuations and infrastructure access issues that might hinder the Group's business success

Risk	Mitigation
Volatile commodity prices mean that the Group cannot be certain of the future sales value of its products	Budget planning considers a range of commodity prices
	Price mitigation strategies may be employed at the point of major capital commitment
	Oil and gas price hedging contracts may be utilised where viable
The Group may not be able to get access, at reasonable cost, to infrastructure and product markets when required	A range of different off-take options are pursued wherever possible
Credit to support field development programmes may not be available at reasonable cost	Serica seeks to build and maintain strong banking relationships and initiates funding discussions at as early a stage as practicable
Fiscal regimes may vary, increasing effective tax rates and reducing the expected value of reserves	Operations are currently spread over a range of different fiscal regimes in Western Europe and Africa
	Before committing to a significant investment the likelihood of fiscal term changes is considered when evaluating the risk/reward balance

In addition to the principal risks and uncertainties described herein, the Group is subject to a number of other risk factors generally, a description of which is set out in our latest annual information form available on www.sedar.com.

#### Key Performance Indicators ("KPIs")

The Company's main business is the acquisition of interests in prospective exploration acreage, the discovery of hydrocarbons in commercial quantities and the crystallisation of value whether through production or disposal of reserves. The Company tracks its non-financial performance through the accumulation of licence interests in proven and prospective hydrocarbon producing regions, the level of success in encountering hydrocarbons and the development of production facilities. In parallel, the Company tracks its financial performance through management of expenditures within resources available, the cost-effective exploitation of reserves and the crystallisation of value at the optimum point. A review of the Company's progress against these KPIs is covered in the operations and financial review within this Strategic Report.

#### **Additional Information**

Additional information relating to Serica, can be found on the Company's website at www.serica-energy.com and on SEDAR at www.sedar.com

The Strategic Report has been approved by the Board of Directors.

On behalf of the Board

#### Mitch Flegg

Chief Executive Officer

9 April 2018

#### FORWARD LOOKING STATEMENTS

This disclosure contains certain forward looking statements that involve substantial known and unknown risks and uncertainties, some of which are beyond Serica Energy plc's control, including: the impact of general economic conditions where Serica Energy plc operates, industry conditions, changes in laws and regulations including the adoption of new environmental laws and regulations and changes in how they are interpreted and enforced, increased competition, the lack of availability of qualified personnel or management, fluctuations in foreign exchange or interest rates, stock market volatility and market valuations of companies with respect to announced transactions and the final valuations thereof, and obtaining required approvals of regulatory authorities. Serica Energy plc's actual results, performance or achievement could differ materially from those expressed in, or implied by, these forward looking statements and, accordingly, no assurances can be given that any of the events anticipated by the forward looking statements will transpire or occur, or if any of them do so, what benefits, including the amount of proceeds, that Serica Energy plc will derive therefrom.

#### **DIRECTORS' REPORT**

The Directors of the Company present their report and the Group financial statements of Serica Energy plc ("Serica" or the "Company") for the year ended 31 December 2017.

#### Principal Activities

The principal activity of the Company and its subsidiary undertakings (the "Group") is to identify, acquire, explore and subsequently exploit oil and gas reserves. Its current activities are located in the United Kingdom, Ireland and Namibia.

#### Business Review and Future Developments

A review of the business and the future developments of the Group is presented in the Strategic Report (including a Chief Executive Officer's Report, a Review of Operations and Financial Review) and Chairman's Statement (all of which, together with the Corporate Governance Statement, are incorporated by reference into this Directors' Report).

#### Results and Dividends

The profit for the year was US\$17,103,000 (2016: US\$10,838,000).

The Directors do not recommend the payment of a dividend (2016: US\$nil).

#### Financial Instruments

The Group's financial risk management objectives and policies are discussed in note 24.

#### **Events Since Balance Sheet Date**

There have been no events since the balance sheet date that require disclosure.

#### Directors and their Interests

The following Directors have held office in the Company since 1 January 2017 to the date of this report:

Antony Craven Walker

Neil Pike

lan Vann

Jeffrey Harris (resigned on 20 November 2017)

Mitch Flegg (appointed on 21 November 2017)

The Directors who held office at the end of the financial year had the following interests in the ordinary shares of the Company according to the register of Directors' interests:

	Class of share	Interest at end of year	Interest at start of year (or date of appointment if later)
Antony Craven Walker <sup>1</sup>	Ordinary	7,357,694	7,357,694
Neil Pike <sup>2</sup>	Ordinary	505,000	505,000
lan Vann	Ordinary	267,935	267,935
Mitch Flegg <sup>3</sup>	Ordinary	184,445	184,445

<sup>1. 6,448,810</sup> ordinary shares were held by Antony Craven Walker and 908,884 by Rathbones (pension funds).

<sup>2. 190,000</sup> ordinary shares were held by Romayne Pike in her ISA and 185,000 ordinary shares by Luska Limited

Mitch Flegg was appointed as a director on 21 November 2017.

#### **DIRECTORS' REPORT** CONTINUED

None of the Directors who held office at the end of the financial year had any disclosable interest in the shares of other Group companies.

No rights to subscribe for shares in or debentures of Group companies were granted to any of the Directors or their immediate families, or exercised by them, during the financial year except as indicated below:

The following Director is also interested in share options held by them pursuant to the terms of the Serica Energy plc Share Option Plan 2005 ("Serica 2005 Option Plan") (a summary of which is set out in note 27) as follows:

				Exercise		
	1/1/17	Granted	31/12/17	Price £	Date of grant	Expiry date
A Craven Walker	1,000,000	-	1,000,000	0.12	17/7/15	16/7/25
A Craven Walker	1,000,000	-	1,000,000	0.18	17/7/15	16/7/25
A Craven Walker	500,000	_	500,000	0.24	17/7/15	16/7/25

All options awarded under the Serica 2005 Option Plan since December 2009 have a three-year vesting period. Under the Serica 2005 Option Plan, when awarding options to directors, the Remuneration Committee were required to set Performance Conditions, in addition to the vesting provisions, before vesting can take place. The options granted in July 2015 were all awarded at prices higher than the market price at the time of the grant to establish firm performance targets.

Details of certain share awards that are to be granted to Antony Craven Walker and Mitch Flegg under the Serica Energy plc Long Term Incentive Plan (the "LTIP"), which was adopted by the Board on 20 November 2017, are included in note 27.

#### Auditor

A resolution to reappoint Ernst & Young LLP, as auditor will be put to the members at the annual general meeting.

#### Disclosure of information to auditors

The directors who were members of the Board at the time of approving the Directors' Report are listed above. So far as each person who was a director at the date of approving this report is aware, there is no relevant audit information, being information needed by the auditor in connection with preparing its report, of which the auditor is unaware. Having made enquiries of fellow directors and the Group's auditor, each director has taken all the steps that he is obliged to take as a director in order to made himself aware of any relevant audit information and to establish that the auditor is aware of that information.

On behalf of the Board

#### Mitch Flegg

Director

9 April 2018

#### CORPORATE GOVERNANCE STATEMENT

The Board of Directors fully endorses the importance of sound corporate governance. Serica is incorporated in the United Kingdom. During 2014 its shares were traded on both AIM and TSX. On 17 March 2015, the Company announced that it had applied for voluntary delisting of its ordinary shares from the TSX. This was because the directors believed that the minimal trading activity of Serica's shares on the TSX no longer justified the expenses and administrative efforts associated with maintaining its dual listing, with Serica's AIM listing providing its shareholders with sufficient liquidity. The Company's shares were formally delisted from the TSX at the close of trading on 31 March 2015. After this date Serica's shares continue to trade solely on AIM under its ticker SQZ.

The code of practice followed for companies incorporated in the United Kingdom and listed on the premium sector of the Main Market of the London Stock Exchange is set out in the UK Corporate Governance Code (the "UK Code"). It is not compulsory for companies whose shares are traded on AIM but the Board applies those principles of the UK Code to the extent that it considers it reasonable and practical to do so given the size and nature of the Company.

Although the Company has now delisted from the TSX, the Company is still considered to be a reporting issuer in a number of Canadian provinces. The corporate governance guidelines applying to reporting issuers in Canada are set out under Ontario Securities Commission National Policy 58-201 (the "Corporate Governance Guidelines"). The Company is a 'designated foreign issuer' as defined under National Instrument 71-1-2-Continuous Disclosure and Other Exemptions Relating to Foreign Issuers. The Company is subject to the regulatory requirements of AIM.

The disclosures below explain the composition of, role and responsibilities of the Board and the Board Committees.

#### The Board and its Committees

The composition of the Board changed during 2017 with the appointment of Mitch Flegg as Chief Executive Officer ('CEO') on 21 November 2017 at the time of the announcement of the proposed acquisition of BP's interests in the Bruce, Keith and Rhum fields in the North Sea (the 'BKR Assets'). As at 31 December 2017, the Board of the Company consisted of the CEO, the Executive Chairman and two non-Executive Directors. Jeffrey Harris, non-Executive Director, stepped down

from the Board on 20 November 2017. It is recognised that further strengthening of the Board will be required in due course as the Company works towards completing the BKR Assets acquisition. The non-Executive Directors are independent in character and judgement and have the range of experience and calibre to bring independent judgement on issues of strategy, performance, resources and standards of conduct which is vital to the success of the Group.

The Board retains full and effective control over the Company. The Company holds regular Board meetings at which financial, operational and other reports are considered and, where appropriate, voted on. The Board is responsible for the Group's strategy, performance, key financial and compliance issues, approval of any major capital expenditure and the framework of internal controls. The matters reserved for the Board include, amongst others, approval of the Group's long term objectives, policies and budgets, changes relating to the Group's management structure, approval of the Group's annual report and accounts and ensuring maintenance of sound systems of internal control.

There is a clearly defined organisational structure with lines of responsibility and delegation of authority to executive management. The Board is responsible for monitoring the activities of the executive management. The Executive Chairman has the responsibility of ensuring that the Board discharges its responsibilities. In the event of an equality of votes at a meeting of the Board, the Executive Chairman has a second or casting vote. The Board believes that there is an adequate balance between the non-Executive and Executive Directors, both in number and in experience and expertise, to ensure that the Board operates independently of executive management. There is no formal Board performance appraisal system in place but the Corporate Governance and Nomination Committee considers this as part of its remit.

Both of the non-Executive Directors meet the requirements of independence prescribed in the UK Code.

Individual Directors may engage outside advisors at the expense of the Company upon approval by the Board in appropriate circumstances.

The Board has established a Corporate Governance and Nomination Committee, an Audit Committee, a Reserves Committee, a Remuneration and Compensation Committee and a Health, Safety and Environmental Committee. The terms of reference of the Corporate

#### **CORPORATE GOVERNANCE STATEMENT** CONTINUED

Governance and Nomination, Audit and Remuneration and Compensation Committees can be found on the Company's website www.serica-energy.com

#### **Corporate Governance and Nomination Committee**

The Corporate Governance and Nomination Committee is responsible for the Company's observance of the UK Code and the Corporate Governance Guidelines where they apply to the Company, for compliance with the rules of AIM, the rules applicable to designated foreign issuers in Canada and for other corporate governance matters, including compliance with the Company's Share Dealing Code and with AIM in respect of dealings by directors or employees in the Company's shares. The committee is responsible for monitoring the effectiveness of the Board and its Committees, proposing to the Board new nominees for election as directors to the Board, determining successor plans and for assessing directors on an ongoing basis.

The Committee did not meet during 2017 and will meet as required during the next financial year.

The Corporate Governance and Nomination Committee is comprised of the Executive Chairman and two independent non-Executive Directors. The committee is chaired by Neil Pike and its other members are Antony Craven Walker and Ian Vann.

#### **Audit Committee**

The Audit Committee meets regularly and consists of two members, both of whom are non-Executive Directors. At such time that the Board appoints a further non-Executive director it is envisaged that this person would be a member of the committee. The committee's purpose is to assist the Board's oversight of the integrity of the financial statements and other financial reporting, the independence and performance of the auditors, the regulation and risk profile of the Group and the review and approval of any related party transactions. The Audit Committee may hold private sessions with management and with the external auditor without management present.

The Audit Committee met three times in 2017 and proposes to meet at least three times during the next financial year. The committee is chaired by Neil Pike and its other member is lan Vann.

The responsibilities and operation of the Audit Committee are more particularly set out in the Company's Audit Committee Charter, a copy of which is available on the Company's website at www.sericaenergy.com.

#### **Reserves Committee**

The Reserves Committee is a sub-committee of the Audit Committee. The committee's purpose is to review the reports of the independent reserves auditors pursuant to Canadian regulations which require that the Board discuss the reserves reports with the independent reserves auditors or delegate authority to a reserves committee comprised of at least two non-Executive Directors. The committee is chaired by Ian Vann and its other member is Neil Pike. The committee met once in 2017 and typically meets once a year prior to publication of the annual results.

#### **Remuneration and Compensation Committee**

The Remuneration and Compensation Committee meets regularly to consider all material elements of remuneration policy, the remuneration and incentivisation of Executive Directors and senior management and to make recommendations to the Board on the framework for executive remuneration and its cost. The role of the Remuneration and Compensation Committee is to keep under review the remuneration policies to ensure that Serica attracts, retains and motivates the most qualified talent who will contribute to the long-term success of the Company.

The committee met four times in 2017 and proposes to meet at least twice during the next financial year. In addition, written resolutions of the committee are passed from time to time particularly in relation to routine matters such as the allotment of shares pursuant to share option exercises as well as to record formally decisions of the committee reached outside the scheduled meetings.

The committee is composed of two non-Executive Directors both of whom are independent. The committee is chaired by Ian Vann and its other member is Neil Pike.

#### Health, Safety and Environmental Committee

The Health, Safety and Environmental Committee is responsible for matters affecting occupational health, safety and the environment, including the formulation of a health, safety and environmental policy.

The committee met twice during 2017 and proposes to meet at least three times during the next financial year. The committee is chaired by Ian Vann and its other member is Antony Craven Walker.

## Directors' attendance at meetings

The Board generally has one scheduled Board meeting every month over the course of the financial year with informal discussions scheduled as required. Additional meetings are held depending upon opportunities or issues to be dealt with by the Company from time to time. The non-Executive Directors hold informal meetings during the course of the year at which members of management are not in attendance.

The Directors' attendance at scheduled Board meetings and Board committees during 2017 is detailed in the table below:

			Remuneration and	Corporate Governance and		
Director	Board	Audit	Compensation	Nomination	HSE	Reserves
A Craven Walker (Chairman)	14*	2 <sup>§</sup>	4 <sup>§</sup>	-	2	-
N Pike	14	3*	4	_*	-	_
l Vann	14	3	4*	_	2*	1*
J Harris <sup>2</sup>	12	3	_	_	-	_
M Flegg <sup>3</sup>	2	-	_	_	-	-
Total meetings	14	3	4		2	1

#### Notes:

#### Amanda Bateman

Company Secretary

9 April 2018

The Chairman and non-executive Directors attended a number of meetings of committees of which they were not members during the course of the year at the invitation of the committee chairman.

Jeffrey Harris resigned from the Board on 20 November 2017. Mitch Flegg was appointed to the Board on 21 November 2017.

<sup>§</sup> Invitee

## **DIRECTORS' BIOGRAPHIES**



#### Antony Craven Walker

#### **Executive Chairman**

Tony Craven Walker started his career with BP and has been a leading figure in the British independent oil industry since the early 1970s. He founded two British independent oil companies, Charterhouse Petroleum, where he held the post of Chief Executive, and Monument Oil and Gas, where he held the post of Chief Executive and later became Chairman. He was also a founder member of BRINDEX (Association of British Independent Oil Exploration Companies). He was appointed Chairman of Serica in 2004 and following the retirement of the then Chief Executive in April 2011, initially acted as interim Chief Executive. With effect from 1 June 2015, he took the role of Executive Chairman following the departure of the two Executive Directors.



#### Mitch Flegg

#### **Chief Executive Officer**

Mitch Flegg has over 35 years of experience in the upstream oil and gas industry, including positions at Shell and Enterprise Oil. Mitch first joined Serica in 2006 and had been responsible for all drilling and development operations. He was promoted to the position of Chief Operating Office in March 2011 and appointed to the Board of Serica in September 2012. He left Serica in May 2015 to become chief executive officer of Circle Oil plc. Mitch re-joined the Board of Serica on 21 November 2017 as Chief Executive Officer.



Neil Pike

#### Non-Executive Director and Senior Independent Director

Neil Pike has been involved in the global petroleum business as a financier since joining the energy department at Citibank in 1975 until joining the board of Serica. Neil remained an industry specialist with Citibank throughout his career and was closely involved in the development of specialised oil field finance. Latterly he was responsible for Citibank's relationships with the oil and gas industry worldwide. He was appointed to the Board of Serica in 2004.



Ian Vann

#### Non-Executive Director

lan Vann was employed by BP from 1976 and directed and led BP's global exploration efforts from 1996 until his retirement in January 2007. He was appointed to the executive leadership team of the Exploration & Production Division of BP in 2001, initially as Group Vice President, Technology and later as Group Vice President, Exploration and Business Development. He was appointed to the Board of Serica in 2007.

## DIRECTORS' RESPONSIBILITIES STATEMENT IN RELATION TO THE GROUP AND COMPANY FINANCIAL STATEMENTS.

The Directors are responsible for preparing the Strategic Report, the Director's Report and financial statements in accordance with applicable United Kingdom law and regulations and those International Financial Reporting Standards as adopted by the European Union.

Company law requires the directors to prepare financial statements for each financial year. As required by the AIM Rules of the London Stock Exchange they are required to prepare the Group financial statements in accordance with International Financial Reporting Standards as adopted by the European Union. Under United Kingdom company law the directors have elected to prepare the Parent Company financial statements in accordance with International Financial Reporting Standards as adopted by the European Union. Under company law the directors must not approve the financial statements unless they are satisfied that they give a true and fair view of the state of affairs of the Group and the Company and the profit or loss of the Group for that period.

In preparing those Group and Company financial statements the Directors are required to:

- present fairly the financial position, financial performance and cash flows of the Group;
- select suitable accounting policies and then apply them consistently;
- make judgements and estimates that are reasonable and prudent;
- state that the Group and Company has complied with IFRSs, subject to any material departures disclosed and explained in the financial statements;
- present information, including accounting policies, in a manner that provides relevant, reliable, comparable and understandable information;
- provide additional disclosures when compliance with the specific requirements in IFRSs is insufficient to enable users to understand the impact of particular transactions, other events and conditions on the Group's and Company's financial position and financial performance; and
- state whether the Group financial statements have been prepared in accordance with IFRSs as adopted by the European Union, subject to any material departures disclosed and explained in the financial statements.

The Directors are responsible for keeping adequate accounting records that are sufficient to show and explain the Group's transactions and disclose with reasonable accuracy at any time the financial position of the Group and Company and enable them to ensure that the Group and Company financial statements comply with the Companies Act 2006. They are also responsible for safeguarding the assets of the Group and Company and hence for taking reasonable steps for the prevention and detection of fraud and other irregularities.

The Directors confirm that they have complied with these requirements and, having a reasonable expectation that the Company and the Group have adequate resources to continue in operational existence for the foreseeable future, will continue to adopt the going concern basis in preparing the accounts.

#### INDEPENDENT AUDITOR'S REPORT

#### TO THE MEMBERS OF SERICA ENERGY PLC

#### Opinion

#### In our opinion:

- Serica Energy plc's group Financial Statements and parent company Financial Statements (the "financial statements") give a true and fair view of the state of the group's and of the parent company's affairs as at 31 December 2017 and of the group's profit for the year then ended;
- the group Financial Statements have been properly prepared in accordance with IFRSs as adopted by the European Union;
- the parent company Financial Statements have been properly prepared in accordance with IFRSs as adopted by the European Union and as applied in accordance with the provisions of the Companies Act; and
- the Financial Statements have been prepared in accordance with the requirements of the Companies Act 2006.

We have audited the Financial Statements of Serica Energy plc which comprise:

Group	Parent company
Group balance sheet as at 31 December 2017	Balance sheet as at 31 December 2017
Group income statement for the year then ended	Statement of changes in equity for the year then ended
Group statement of comprehensive income for the year then ended	Statement of cash flows for the year then ended
Group statement of changes in equity for the year then ended	Related notes 1 to 30 to the Financial Statements including a summary of significant accounting policies
Group statement of cash flows for the year then ended	
Related notes 1 to 30 to the Financial Statements, including a summary of significant accounting policies	

The financial reporting framework that has been applied in their preparation is applicable law and International Financial Reporting Standards (IFRSs) as adopted by the European Union and, as regards to the parent company Financial Statements, as applied in accordance with the provisions of the Companies Act 2006.

## Separate opinion in relation to IFRSs as issued by the IASB

Separate opinion in relation to IFRSs as issued by the IASB as explained in Note 1 to the Financial Statements, the group in addition to complying with its legal obligation to apply IFRSs as adopted by the European Union, has also applied IFRSs as issued by the International Accounting Standards Board (IASB). In our opinion the Financial Statements comply with IFRSs as issued by the IASB.

## Basis for opinion

We conducted our audit in accordance with International Standards on Auditing (UK) (ISAs (UK)) and applicable law. Our responsibilities under those standards are further described in the Auditor's responsibilities for the audit of the Financial Statements section of our report below. We are independent of the group and parent company in accordance with the ethical requirements that are relevant to our audit of the Financial Statements in the UK, including the FRC's Ethical Standard as applied to listed entities, and we have fulfilled our other ethical responsibilities in accordance with these requirements.

We believe that the audit evidence we have obtained is sufficient and appropriate to provide a basis for our opinion.

#### Use of our report

This report is made solely to the company's members, as a body, in accordance with Chapter 3 of Part 16 of the Companies Act 2006. Our audit work has been undertaken so that we might state to the company's members those matters we are required to state to them in an auditor's report and for no other purpose. To the fullest extent permitted by law, we do not accept or assume responsibility to anyone other than the company and the company's members as a body, for our audit work, for this report, or for the opinions we have formed.

#### Conclusions relating to going concern

We have nothing to report in respect of the following matters in relation to which the ISAs (UK) require us to report to you where:

- the directors' use of the going concern basis of accounting in the preparation of the financial statements is not appropriate: or
- the directors have not disclosed in the Financial Statements any identified material uncertainties that may cast significant doubt about the group's or the parent company's ability to continue to adopt the going concern basis of accounting for a period of at least twelve months from the date when the Financial Statements are authorised for issue.

#### Overview of our audit approach

- Key audit matters 

  Assessment of commercial reserves and its impact on the Financial Statements
  - Recoverability of the Exploration and Evaluation assets

Audit scope

- We performed an audit of the complete financial information of two components and audit procedures on specific balances for a further three components.
- The components where we performed full or specific audit procedures accounted for
  - 100% of Profit before tax,
  - 100% of Revenue and
  - 98% of Total assets.

Materiality

- Overall group materiality of USD\$550 thousand which represents 5% of the Group's profit
- Parent company materiality was set at USD\$5,110 thousand which represents 5% of equity.

### Key audit matters

Key audit matters are those matters that, in our professional judgment, were of most significance in our audit of the Financial Statements of the current period and include the most significant assessed risks of material misstatement (whether or not due to fraud) that we identified. These matters included those which had the greatest effect on: the overall audit strategy, the allocation of resources in the audit; and directing the efforts of the engagement team. These matters were addressed in the context of our audit of the Financial Statements as a whole, and in our opinion thereon, and we do not provide a separate opinion on these matters.

#### INDEPENDENT AUDITOR'S REPORT

#### TO THE MEMBERS OF SERICA ENERGY PLC CONTINUED

Risk

Our response to the risk

Key observations communicated to the Audit Committee

#### Assessment of commercial reserves and its impact on the Financial Statements

Refer to the note 2 Accounting policies section "Use of Judgement and Estimates" (page 43); and "Group Proved plus Probable Reserves" of the Consolidated Financial Statements (page 77)

The estimate of oil and gas reserves and resources has a significant impact on the Financial Statements, particularly impairment testing and depreciation, depletion and amortization ('DD&A') charges.

The estimation of oil and natural gas reserves and resources is a significant area of judgement due to the technical uncertainty in assessing quantities and complex contractual arrangements dictating the group's share of reportable volumes.

Reserves and resources are also a fundamental indicator of the future potential of the group's performance.

- We walked through the group's controls over their internal certification process for technical and commercial experts who are responsible for reserves and resources estimation.
- We assessed the competence and objectivity of these experts, to satisfy ourselves they were appropriately qualified to carry out the volumes estimation.
- We obtained confirmation directly from Netherland, Sewell and Associates Inc (NSAI) that they are independent from Serica and have performed their procedures under the COGEH standards.
- We confirmed that material changes in reserves and resources were made in the appropriate accounting period.
- We validated that the updated reserves and resources estimates were included appropriately in the group's preparation of the cash flow forecasts for the assessment of the going concern assumption, the determination of the deferred tax asset, accounting for DD&A and as part of management's consideration of indicators of impairment.

We did not identify any exceptions as a result of our audit procedures.

We consider the commercial reserves updates have been correctly included in the financial statement calculations, and consider the disclosures in the Financial Statements to be appropriate.

#### Recoverability of the Exploration and Evaluation assets

Refer to note 2 "Accounting policies" (page 43); and note 14 "Exploration and Evaluation assets" of the Consolidated Financial Statements (page 60)

The carrying value of Exploration and Evaluation assets are held at historic cost and are subject to impairment assessments under IAS 36 Impairment of assets. Annually management is required to assess for impairment indicators in line with IFRS 6 Exploration for and Evaluation of Mineral Resources to determine whether a full impairment test is required.

Exploration and Evaluation assets shall be assessed for impairment when facts and circumstances suggest that the carrying amount of an Exploration and Evaluation asset may exceed its recoverable amount. If this occurs, an entity shall measure, present and disclose any resulting impairment loss.

There is a risk that management fails to identify a relevant indicator and therefore do not perform an impairment test. There is also a risk that management use inappropriate assumptions in the full impairment test resulting in an overstatement of Exploration and Evaluation assets.

- We obtained an understanding of the process to confirm the key controls mitigate the risk; assess their design effectiveness and obtain evidence of their implementation;
- We have held discussions with management, and read minutes from their meetings to get an understanding of the status of each license;
- We have obtained management's assessments of the indicators of impairment and associated audit evidence;
- We have agreed the Columbus license extension date to the letters from the Oil and Gas Authority 'OGA', and evaluated management's plans to achieve the necessary milestones;
- We have assessed management's business plan in relation to the Exploration and Evaluation assets and ensured any license commitments have been included within cashflow forecasts;
- We have tested the additions to the Exploration and Evaluation assets and agreed these to the company's policy and ensured they are in line with IFRS 6.

We did not identify any exceptions in our testing of Exploration and Evaluation assets, and agree with management that the carrying value of these assets does not exceed their recoverable amounts

We believe the conditions associated with the Columbus licence extension have been appropriately disclosed in the Annual Report.

# An overview of the scope of our audit

#### Tailoring the scope

Our assessment of audit risk, our evaluation of materiality and our allocation of performance materiality determine our audit scope for each entity within the Group. Taken together, this enables us to form an opinion on the consolidated Financial Statements. We take into account size, risk profile, the organisation of the group and effectiveness of group wide controls, changes in the business environment and other internal factors when assessing the level of work to be performed at each entity.

In assessing the risk of material misstatement to the Group Financial Statements, and to ensure we had adequate quantitative coverage of significant accounts in the Financial Statements we selected five components (2016: five), which represent the principal business units within the Group.

Of the five components selected, we performed an audit of the complete financial information of two components ("full scope components") which were selected based on their size or risk characteristics. For the remaining three components ("specific scope components"), we performed audit procedures on specific accounts within that component that we considered had the potential for the greatest impact on the significant accounts in the Financial

# INDEPENDENT AUDITOR'S REPORT TO THE MEMBERS OF SERICA ENERGY PLC CONTINUED

Statements either because of the size of these accounts or their risk profile.

The components where we performed audit procedures accounted for 100% (2016: 96%) of the Group's Profit before tax measure used to calculate materiality, 100% (2016: 100%) of the Group's Revenue and 98% (2016: 99%) of the Group's Total assets.

For the current year, the full scope components contributed 100% (2016: 96%) of the Group's Profit before tax, 100% (2016: 100%) of the Group's Revenue and 86% (2016: 86%) of the Group's Total assets.

The specific scope component contributed 0% (2016: 0%) of the Group's Profit before tax, 0% (2016: 0%) of the Group's Revenue and 12% (2016: 13%) of the Group's Total assets. The audit scope of these components may not have included testing of all significant accounts of the component but will have contributed to the coverage of significant tested for the Group.

Of the remaining components, we performed other procedures, including analytical review, testing of consolidation journals and intercompany eliminations and foreign currency translation recalculations, to respond to any potential risks of material misstatement to the Group Financial Statements.

The charts below illustrate the coverage obtained from the work performed by the audit team.



#### Changes from the prior year

There were no significant changes in our scoping as compared to the prior year. We have performed full scope and specific procedures in 2017 on the same 5 number of components that were classified as full and specific scope in 2016. Related audit procedures at these components have not significantly changed.

#### Involvement with component teams

All audit work performed for the purposes of the audit was undertaken by the Group audit team.

# Our application of materiality

We apply the concept of materiality in planning and performing the audit, in evaluating the effect of identified misstatements on the audit and in forming our audit opinion.

#### Materiality

The magnitude of an omission or misstatement that, individually or in the aggregate, could reasonably be expected to influence the economic decisions of the users of the Financial Statements. Materiality provides a basis for determining the nature and extent of our audit procedures.

We determined materiality for the Group to be USD\$550 thousand (2016: USD\$800 thousand), which is 5% of Group's Profit before tax (2016: 8% of equity). We believe that Profit before tax represents one of the principal considerations for the users of the Financial Statements as opposed to the Group's equity, which had been previously used in prior years' audits due to the absence of a track record of profit.

We determined materiality for the Parent Company to be USD\$5,110 thousand (2016: USD\$ 4,255 thousand, which is 5% (2016: 5%) of equity. Materiality for the Parent Company has been determined using equity. This is a different basis to the Group, where profit before tax is used, hence the Parent Company's materiality is greater than that used for Group purposes. We use equity as the basis for materiality as the purpose of the Parent Company is to hold investments in its subsidiaries.

During the course of our audit, we reassessed initial materiality and updated its calculation for the actual financial results of the year.

#### Performance materiality

The application of materiality at the individual account or balance level. It is set at an amount to reduce to an appropriately low level the probability that the aggregate of uncorrected and undetected misstatements exceeds materiality.

On the basis of our risk assessments, together with our assessment of the Group's overall control environment, our judgement was that performance materiality was 75% (2016: 75%) of our planning materiality, namely USD\$ 400 thousand (2016: USD\$ 600 thousand). We based this judgement on factors including the past history of misstatements, our ability to assess the likelihood of misstatements and the effectiveness of the internal control environment

Audit work at each location for the purpose of obtaining audit coverage over significant financial statement accounts is undertaken based on a percentage of total performance materiality. The performance materiality set for each component is based on the relative scale and risk of the component to the Group as a whole and our assessment of the risk of misstatement at that component. In the current year, the range of performance materiality allocated to components was USD\$200 thousand to USD\$450 thousand (2016: USD\$300 thousand to USD\$600 thousand).

#### Reporting threshold

An amount below which identified misstatements are considered as being clearly trivial.

We agreed with the Audit Committee that we would report to them all uncorrected audit differences in excess of USD\$28 thousand (2016: USD\$40 thousand), which is set at 5% of planning materiality, as well as differences below that threshold that, in our view, warranted reporting on qualitative grounds.

We evaluate any uncorrected misstatements against both the quantitative measures of materiality discussed above and in light of other relevant qualitative considerations in forming our opinion.

#### Other information

The other information comprises the information included in the annual report set out on pages 4 to 24, other than the Financial Statements and our auditor's report thereon. The directors are responsible for the other information.

Our opinion on the Financial Statements does not cover the other information and, except to the extent otherwise explicitly stated in this report, we do not express any form of assurance conclusion thereon.

In connection with our audit of the Financial Statements, our responsibility is to read the other information and, in doing so, consider whether the other information is materially inconsistent with the Financial Statements or our knowledge obtained in the audit or otherwise appears to be materially misstated. If we identify such material inconsistencies or apparent material misstatements, we are required to determine whether there is a material misstatement in the Financial Statements or a material misstatement of the other information. If, based on the work we have performed, we conclude that there is a material misstatement of the other information, we are required to report that fact.

We have nothing to report in this regard.

## Opinions on other matters prescribed by the Companies Act 2006

In our opinion, based on the work undertaken in the course of the audit:

- the information given in the strategic report and the directors' report for the financial year for which the Financial Statements are prepared is consistent with the Financial Statements; and
- the strategic report and directors' report have been prepared in accordance with applicable legal requirements.

### INDEPENDENT AUDITOR'S REPORT

### TO THE MEMBERS OF SERICA ENERGY PLC CONTINUED

### Matters on which we are required to report by exception

In the light of the knowledge and understanding of the group and the parent company and its environment obtained in the course of the audit, we have not identified material misstatements in the strategic report or the directors' report.

We have nothing to report in respect of the following matters in relation to which the Companies Act 2006 requires us to report to you if, in our opinion:

- adequate accounting records have not been kept by the parent company, or returns adequate for our audit have not been received from branches not visited by us; or
- the parent company Financial Statements are not in agreement with the accounting records and returns; or
- certain disclosures of directors' remuneration specified by law are not made; or
- we have not received all the information and explanations we require for our audit

### Responsibilities of directors

As explained more fully in the directors' responsibilities statement set out on page 31, the directors are responsible for the preparation of the Financial Statements and for being satisfied that they give a true and fair view, and for such internal control as the directors determine is necessary to enable the preparation of Financial Statements that are free from material misstatement, whether due to fraud or error.

In preparing the Financial Statements, the directors are responsible for assessing the group and parent company's ability to continue as a going concern, disclosing, as applicable, matters related to going concern and using the going concern basis of accounting unless the directors either intend to liquidate the group or the parent company or to cease operations, or have no realistic alternative but to do so.

### Auditor's responsibilities for the audit of the Financial Statements

Our objectives are to obtain reasonable assurance about whether the Financial Statements as a whole are free from material misstatement, whether due to fraud or error, and to issue an auditor's report that includes our opinion. Reasonable assurance is a high level of assurance, but is not a guarantee that an audit conducted in accordance with ISAs (UK) will always detect a material misstatement when it exists. Misstatements can arise from fraud or error and are considered material if, individually or in the aggregate, they could reasonably be expected to influence the economic decisions of users taken on the basis of these Financial Statements.

A further description of our responsibilities for the audit of the Financial Statements is located on the Financial Reporting Council's website at https://www.frc.org.uk/auditorsresponsibilities. This description forms part of our auditor's report.

**Paul Wallek** (Senior statutory auditor) for and on behalf of Ernst & Young LLP, Statutory Auditor London

9 April 2018

# **GROUP INCOME STATEMENT**

### FOR THE YEAR ENDED 31 DECEMBER

	Note	2017 US\$000	2016 US\$000
Continuing operations			
Sales revenue	4	31,966	21,432
Cost of sales	5	(12,668)	(14,860)
Gross profit		19,298	6,572
Other expense		(1,426)	(113)
Pre-licence costs		(303)	(240)
Impairment and write-offs of E&E assets	14	(1,612)	(62)
Administrative expenses		(2,244)	(2,062)
Foreign exchange gain/(loss)		511	(556)
Share-based payments	27	(98)	(90)
Operating profit before net finance revenue, tax and transaction costs		14,126	3,449
BKR transaction costs		(3,386)	-
Finance revenue	10	246	61
Finance costs	11	(138)	(185)
Profit before taxation		10,848	3,325
Taxation credit for the year	12a)	6,255	7,521
Profit for the year from continuing operations		17,103	10,846
Discontinued operations			
Loss for the year from discontinued operations	3	-	(8)
Profit for the year		17,103	10,838
Earnings per ordinary share - EPS			
Basic and diluted EPS on continuing operations (US\$)	13	0.06	0.04
Basic and diluted EPS on profit for the year (US\$)	13	0.06	0.04

# Group Statement of Comprehensive Income

There are no other comprehensive income items other than those passing through the income statement.

# **BALANCE SHEET**

### AS AT 31 DECEMBER

Registered number: 5450950

	Group		oup	Con	npany
	Note	2017 US\$000	2016 US\$000	2017 US\$000	2016 US\$000
Non-current assets					
Exploration & evaluation assets	14	53,413	53,170	-	-
Property, plant and equipment	15	7,640	9,078	_	_
Investments in subsidiaries	16	_	_	1,350	1,350
Deferred tax asset	12d)	16,209	9,954	-	_
		77,262	72,202	1,350	1,350
Current assets					
Inventories	17	453	401	_	_
Trade and other receivables	18	2,274	6,849	83,269	70,141
Derivative financial asset	19	2,670	_	_	_
Term deposits	20	5,698	_	1,350	-
Cash and cash equivalents	20	28,279	16,593	18,712	14,066
		39,374	23,843	103,331	84,207
TOTAL ASSETS		116,636	96,045	104,681	85,557
Current liabilities					
Trade and other payables	21	(7,825)	(5,877)	(2,385)	(462)
Provisions	23	(2,234)	-	-	-
Non-current liabilities					
Trade and other payables	22	-	(2,883)	-	-
Financial liabilities	19	(3,825)	-	_	-
Provisions	23	(456)	(2,190)	-	_
TOTAL LIABILITIES		(14,340)	(10,950)	(2,385)	(462)
NET ASSETS		102,296	85,095	102,296	85,095
Share capital	25	229,308	229,308	194,036	194,036
Merger reserve	16		_	_	_
Other reserve		20,813	20,715	20,813	20,715
Accumulated deficit			(164,928)	(112,553)	(129,656)
		(14/.OZ3)	1104.3701		
		(147,825)	(104,920)	(112,555)	(123,030)

The profit for the Company was US\$17,103,000 for the year ended 31 December 2017 (2016: profit of US\$10,838,000). In accordance with the exemption granted under section 408 of the Companies Act 2006 a separate income statement for the Company has not been presented.

Approved by the Board on 9 April 2018

Antony Craven Walker

Mitch Flegg

Executive Chairman

Chief Executive Officer

# **STATEMENT OF CHANGES IN EQUITY** FOR THE YEAR ENDED 31 DECEMBER

Group	Note	Share capital US\$000	Other reserve US\$000	Accum'd deficit US\$000	Total US\$000
At 1 January 2016		229,308	20,625	(175,766)	74,167
Profit for the year		_	_	10,838	10,838
Total comprehensive income		_	_	10,838	10,838
Share-based payments	27	-	90	_	90
At 31 December 2016		229,308	20,715	(164,928)	85,095
Profit for the year			_	17,103	17,103
Total comprehensive income		-	-	17,103	17,103
Share-based payments	27	_	98	-	98
At 31 December 2017		229,308	20,813	(147,825)	102,296
			,		
Company		Share capital US\$000	Other reserve US\$000	Accum'd deficit US\$000	Total US\$000
At 1 January 2016		194,036	20,625	(140,494)	74,167
Profit for the year			_	10,838	10,838
Total comprehensive income		-	-	10,838	10,838
Share-based payments	27	-	90	-	90
At 31 December 2016		194,036	20,715	(129,656)	85,095
Profit for the year		_	_	17,103	17,103
Total comprehensive income		_	_	17,103	17,103
Share-based payments	27	_	98	_	98

# **CASH FLOW STATEMENT**

### FOR THE YEAR ENDED 31 DECEMBER

	Group		up	Comp	oany
	Note	2017 US\$000	2016 US\$000	2017 US\$000	2016 US\$000
Operating activities:					
Profit for the year		17,103	10,838	17,103	10,838
Adjustments to reconcile profit for the year to net cash flow from operating activities:					
Taxation credit		(6,255)	(7,521)	-	_
BKR transaction costs		3,386	-	-	-
Net finance (income)/costs		(108)	124	(246)	(56)
Depreciation and depletion		1,710	1,274	-	-
Oil and NGL over/underlift		1,163	(516)	-	-
Impairment and write-offs of E&E assets		1,612	62	-	-
Unrealised hedging losses		1,133	-	-	-
Write-back of loans and investments		=	-	(17,909)	(12,954)
Share-based payments		98	90	98	90
Other non-cash movements		(406)	866	(302)	1,100
Cash outflow on BKR transaction		(1,867)	_	-	_
Increase in financial assets		(3,803)	-	-	-
Decrease/(increase) in trade and other receivables		4,110	(1,862)	(671)	(197)
(Increase)/decrease in inventories		(52)	52	_	_
(Decrease)/increase in trade and other payables	_	(291)	(3,270)	1,905	(109)
Net cash in/(out)flow from operations	-	17,533	137	(22)	(1,288)
Investing activities:					
Interest received		246	61	246	61
Purchase of E&E assets		(1,855)	(1,418)	-	-
Purchase of P,P&E		(72)	-	-	-
Cash outflow arising on asset acquisition	21	(2,775)	(2,775)	-	-
Receipts from Group subsidiaries	_	_	_	5,358	2,336
Net cash flow from investing activities	_	(4,456)	(4,132)	5,604	2,397
Financing activities:					
Changes in term deposits		(5,698)	-	(1,350)	-
Proceeds from borrowings	19	3,803	-	-	-
Finance costs paid	_	(135)	(77)		(5)
Net cash flow from financing activities	-	(2,030)	(77)	(1,350)	(5)
Net increase/(decrease) in cash and cash equivalents	26	11,047	(4,072)	4,232	1,104
Effect of exchange rates on cash and cash equivalents	26	639	(937)	414	(768)
Cash and cash equivalents at 1 January	26	16,593	21,602	14,066	13,730
	_				
Cash and cash equivalents at 31 December	26	28,279	16,593	18,712	14,066

### **NOTES TO THE FINANCIAL STATEMENTS**

#### 1. Authorisation of the Financial Statements and Statement of Compliance with IFRS

The Group's and Company's financial statements for the year ended 31 December 2017 were authorised for issue by the Board of Directors on 9 April 2018 and the balance sheets were signed on the Board's behalf by Antony Craven Walker and Mitch Flegg. Serica Energy plc is a public limited company incorporated and domiciled in England & Wales with its registered office at 52 George Street, London, W1U 7EA. The principal activity of the Company and the Group is to identify, acquire and subsequently exploit oil and gas reserves. Its current activities are located in the United Kingdom, Ireland, and Namibia. The Company's ordinary shares are traded on AIM.

The Group's financial statements have been prepared in accordance with International Financial Reporting Standards ("IFRS") as adopted by the EU as they apply to the financial statements of the Group for the year ended 31 December 2017. The Company's financial statements have been prepared in accordance with IFRS as adopted by the EU as they apply to the financial statements of the Company for the year ended 31 December 2017 and as applied in accordance with the provisions of the Companies Act 2006. The Group's financial statements are also prepared in accordance with IFRS as issued by the IASB. The principal accounting policies adopted by the Group and by the Company are set out in note 2.

The Company has taken advantage of the exemption provided under section 408 of the Companies Act 2006 not to publish its individual income statement and related notes. The profit dealt with in the financial statements of the parent Company was US\$17,103,000 (2016: profit US\$10,838,000).

#### 2. Accounting Policies

#### **Basis of Preparation**

The accounting policies which follow set out those policies which apply in preparing the financial statements for the year ended 31 December 2017.

The Group and Company financial statements have been prepared on a historical cost basis and are presented in US dollars. All values are rounded to the nearest thousand dollars (US\$000) except when otherwise indicated.

#### Going Concern

The Directors are required to consider the availability of resources to meet the Group's liabilities for the foreseeable future. The financial position of the Group, its cash flows and capital commitments are described in the Financial

At 31 December 2017 the Company held net current assets of US\$29.3 million including cash and term deposits of US\$34.0 million. The Erskine asset acquisition, completed in early June 2015 brought to Serica a producing interest capable of generating robust positive cash flow at current oil and gas prices. Existing resources plus Erskine revenues are expected to be sufficient to cover ongoing Erskine costs and the outstanding instalments of the acquisition price plus other operational, technical and administrative costs in the short-to-medium term. When the final decision to proceed with the Columbus development is made, the Group would consider a range of alternative means of finance to fund its share of development costs.

After making enquiries and having taken into consideration the above factors, the Directors have reasonable expectation that the Group has adequate resources to continue in operational existence for the foreseeable future. Accordingly they continue to adopt the going concern basis in preparing the financial statements.

#### Use of judgement and estimates and key sources of estimation uncertainty

The preparation of financial statements in conformity with IFRS requires management to make estimates and assumptions that affect the reported amounts of assets and liabilities as well as the disclosure of contingent assets and liabilities at the balance sheet date and the reported amounts of revenues and expenses during the reporting period. Estimates and judgements are continuously evaluated and are based on management's experience and other factors, including expectations of future events that are believed to be reasonable under the circumstances. Actual outcomes could differ from these estimates.

The key sources of estimation uncertainty that have a significant risk of causing material adjustment to the amounts recognised in the financial statements are: the assessment of commercial reserves, the impairment of the Group and Company's assets (including oil & gas development assets and Exploration and Evaluation "E&E" assets), and the recoverability of deferred tax assets.

#### 2. Accounting Policies continued

#### Assessment of commercial reserves

Management is required to assess the level of the Group's commercial reserves together with the future expenditures to access those reserves, which are utilised in determining the amortisation and depletion charge for the period and assessing whether any impairment charge is required. The Group employs independent reserves specialists who periodically assess the Group's level of commercial reserves by reference to data sets including geological, geophysical and engineering data together with reports, presentation and financial information pertaining to the contractual and fiscal terms applicable to the Group's assets. In addition the Group undertakes its own assessment of commercial reserves and related future capital expenditure by reference to the same data sets using its own internal expertise. There has been no significant change to the management estimates and assumptions during the year that may impact the assessment of commercial reserves.

#### Assessment of the recoverable amount of intangible and tangible assets

The Group monitors internal and external indicators of impairment relating to its intangible and tangible assets, which may indicate that the carrying value of the assets may not be recoverable. The Group's most significant E&E asset is Columbus which is recorded in the Balance Sheet as at 31 December 2017 with a net book amount of US\$40.8 million. The carrying amount is dependent on the assumption that the terms of the licence extension to September 2018 continue to be met, as outlined in further detail in the Review of Operations. The assessment of the existence of indicators of impairment in E&E assets involves judgement, which includes whether licence performance obligations can be met within the required regulatory timeframe, whether management expects to fund significant further expenditure in respect of a licence, and whether the recoverable amount may not cover the carrying value of the assets. For development and production assets judgement is involved when determining whether there have been any significant changes in the Group's oil and gas reserves.

The Group determines whether E&E assets are impaired at an asset level and in regional cash generating units ('CGUs') when facts and circumstances suggest that the carrying amount of a regional CGU may exceed its recoverable amount. As recoverable amounts are determined based upon risked potential, or where relevant, discovered oil and gas reserves, this involves estimations and the selection of a suitable pre-tax discount rate relevant to the asset in question. The calculation of the recoverable amount of oil and gas development and production properties involves estimating the net present value of cash flows expected to be generated from the asset in question. Future cash flows are based on assumptions on matters such as estimated oil and gas reserve quantities and commodity prices. The discount rate applied is a pre-tax rate which reflects the specific risks of the country in which the asset is located.

Management is required to assess the carrying value of investments in subsidiaries in the parent company balance sheet for impairment by reference to the recoverable amount. This requires an estimate of amounts recoverable from oil and gas assets within the underlying subsidiaries (see note 16).

#### Deferred tax assets

Deferred tax assets, including those arising from unutilised tax losses, require management to assess the likelihood that the Group will generate sufficient taxable profits in future periods, in order to utilise recognised deferred tax assets. Assumptions about the generation of future taxable profits depend on management's estimates of future cash flows. These estimates are based on forecast cash flows from operations (which are impacted by production and sales volumes, oil and natural gas prices, reserves, operating costs, decommissioning costs, capital expenditure, dividends and other capital management transactions) and judgement about the application of existing tax laws. The most significant variable behind the increased deferred tax asset recognised in 2017 from 2016 is the increase in management's estimate of short-term forward commodity prices from prior year as other variables have remained largely unchanged. The most significant pricing assumptions are based on forward curve prices for the first three years. To the extent that future cash flows and taxable income differ significantly from estimates, the ability of the Group to realise deferred tax assets could be impacted.

#### 2. Accounting Policies continued

#### **Basis of Consolidation**

The consolidated financial statements include the accounts of Serica Energy plc (the "Company") and its wholly owned subsidiaries Serica Holdings UK Limited, Serica Energy Holdings B.V., Serica Energy (UK) Limited, Serica Glagah Kambuna B.V., Serica Sidi Moussa B.V., Serica Foum Draa B.V., Serica Energy Slyne B.V., Serica Energy Rockall B.V., Serica Energy Namibia B.V., Serica Energy Corporation, Asia Petroleum Development Limited, Petroleum Development Associates (Asia) Limited and Petroleum Development Associates (Lematang) Limited. Together these comprise the "Group".

All inter-company balances and transactions have been eliminated upon consolidation.

#### **Foreign Currency Translation**

The functional and presentational currency of Serica Energy plc and all its subsidiaries is US dollars.

Transactions in foreign currencies are initially recorded at the functional currency rate ruling at the date of the transaction. Monetary assets and liabilities denominated in foreign currencies are retranslated at the foreign currency rate of exchange ruling at the balance sheet date and differences are taken to the income statement. Non-monetary items that are measured in terms of historical cost in a foreign currency are translated using the exchange rate as at the date of initial transaction. Non-monetary items measured at fair value in a foreign currency are translated using the exchange rate at the date when the fair value was determined. Exchange gains and losses arising from translation are charged to the income statement as an operating item.

#### **Business Combinations and Goodwill**

#### Business combinations from 1 January 2010

Business combinations are accounted for using the acquisition method. The cost of an acquisition is measured as the aggregate of consideration transferred, measured at acquisition date fair value and the amount of any non-controlling interest in the acquiree. Acquisition costs incurred are expensed and included in administrative expenses.

Goodwill on acquisition is initially measured at cost being the excess of purchase price over the fair market value of identifiable assets, liabilities and contingent liabilities acquired. Following initial acquisition it is measured at cost less any accumulated impairment losses. Goodwill is not amortised but is subject to an impairment test at least annually and more frequently if events or changes in circumstances indicate that the carrying value may be impaired.

At the acquisition date, any goodwill acquired is allocated to each of the cash-generating units, or groups of cash generating units expected to benefit from the combination's synergies. Impairment is determined by assessing the recoverable amount of the cash-generating unit, or groups of cash generating units to which the goodwill relates. Where the recoverable amount of the cash-generating unit is less than the carrying amount, an impairment loss is recognised.

#### Joint Arrangements

A joint operation is a type of joint arrangement whereby the parties that have joint control of the arrangement have the rights to the assets and obligations for the liabilities, relating to the arrangement.

The Group conducts petroleum and natural gas exploration and production activities jointly with other venturers who each have direct ownership in and jointly control the operations of the ventures. These are classified as jointly controlled operations and the financial statements reflect the Group's share of assets and liabilities in such activities. Income from the sale or use of the Group's share of the output of jointly controlled operations, and its share of joint venture expenses, are recognised when it is probable that the economic benefits associated with the transaction will flow to/from the Group and their amount can be measured reliably.

Full details of Serica's working interests in those petroleum and natural gas exploration and production activities classified as joint operations are included in the Review of Operations.

#### 2. Accounting Policies continued

#### **Exploration and Evaluation Assets**

As allowed under IFRS 6 and in accordance with clarification issued by the International Financial Reporting Interpretations Committee, the Group has continued to apply its existing accounting policy to exploration and evaluation activity, subject to the specific requirements of IFRS 6. The Group will continue to monitor the application of these policies in light of expected future guidance on accounting for oil and gas activities.

#### **Pre-licence Award Costs**

Costs incurred prior to the award of oil and gas licences, concessions and other exploration rights are expensed in the income statement.

#### Exploration and Evaluation (E&E)

The costs of exploring for and evaluating oil and gas properties, including the costs of acquiring rights to explore, geological and geophysical studies, exploratory drilling and directly related overheads, are capitalised and classified as intangible E&E assets. These costs are directly attributed to regional CGUs for the purposes of impairment testing; UK & Ireland and Africa.

E&E assets are not amortised prior to the conclusion of appraisal activities but are assessed for impairment at an asset level and in regional CGUs when facts and circumstances suggest that the carrying amount of a regional cost centre may exceed its recoverable amount. Recoverable amounts are determined based upon risked potential, and where relevant, discovered oil and gas reserves. When an impairment test indicates an excess of carrying value compared to the recoverable amount, the carrying value of the regional CGU is written down to the recoverable amount in accordance with IAS 36. Such excess is expensed in the income statement. Where conditions giving rise to impairment subsequently reverse, the effect of the impairment charge is reversed as a credit to the income statement.

Costs of licences and associated E&E expenditure are expensed in the income statement if licences are relinquished, or if management do not expect to fund significant future expenditure in relation to the licence.

The E&E phase is completed when either the technical feasibility and commercial viability of extracting a mineral resource are demonstrable or no further prospectivity is recognised. At that point, if commercial reserves have been discovered, the carrying value of the relevant assets, net of any impairment write-down, is classified as an oil and gas property within property, plant and equipment, and tested for impairment. If commercial reserves have not been discovered then the costs of such assets will be written off.

#### **Asset Purchases and Disposals**

When a commercial transaction involves the exchange of E&E assets of similar size and characteristics, no fair value calculation is performed. The capitalised costs of the asset being sold are transferred to the asset being acquired. Proceeds from a part disposal of an E&E asset, including back-cost contributions are credited against the capitalised cost of the asset, with any excess being taken to the income statement as a gain on disposal.

#### Farm-ins

In accordance with industry practice, the Group does not record its share of costs that are 'carried' by third parties in relation to its farm-in agreements in the E&E phase. Similarly, while the Group has agreed to carry the costs of another party to a Joint Operating Agreement ("JOA") in order to earn additional equity, it records its paying interest that incorporates the additional contribution over its equity share.

#### Property, Plant and Equipment - Oil and gas properties

#### Capitalisation

Oil and gas properties are stated at cost, less any accumulated depreciation and accumulated impairment losses. Oil and gas properties are accumulated into single field cost centres and represent the cost of developing the commercial reserves and bringing them into production together with the E&E expenditures incurred in finding commercial reserves previously transferred from E&E assets as outlined in the policy above. The cost will include, for qualifying assets, borrowing costs.

#### 2. Accounting Policies continued

#### Depletion

Oil and gas properties are not depleted until production commences. Costs relating to each single field cost centre are depleted on a unit of production method based on the commercial proved and probable reserves for that cost centre. The depletion calculation takes account of the estimated future costs of development of recognised proved and probable reserves. Changes in reserve quantities and cost estimates are recognised prospectively from the last reporting date.

#### *Impairment*

A review is performed for any indication that the value of the Group's development and production assets may be impaired.

For oil and gas properties when there are such indications, an impairment test is carried out on the cash generating unit. Each cash generating unit is identified in accordance with IAS 36. Serica's cash generating units are those assets which generate largely independent cash flows and are normally, but not always, single development or production areas. If necessary, impairment is charged through the income statement if the capitalised costs of the cash generating unit exceed the recoverable amount of the related commercial oil and gas reserves.

#### Acquisitions, Asset Purchases and Disposals

Acquisitions of oil and gas properties are accounted for under the acquisition method when the assets acquired and liabilities assumed constitute a business.

Transactions involving the purchase of an individual field interest, or a group of field interests, that do not constitute a business, are treated as asset purchases. Accordingly, no goodwill and no deferred tax gross up arises, and the consideration is allocated to the assets and liabilities purchased on an appropriate basis. Proceeds from the entire disposal of a development and production asset, or any part thereof, are taken to the income statement together with the requisite proportional net book value of the asset, or part thereof, being sold.

#### Decommissioning

Liabilities for decommissioning costs are recognised when the Group has an obligation to dismantle and remove a production, transportation or processing facility and to restore the site on which it is located. Liabilities may arise upon construction of such facilities, upon acquisition or through a subsequent change in legislation or regulations. The amount recognised is the estimated present value of future expenditure determined in accordance with local conditions and requirements. A corresponding tangible item of property, plant and equipment equivalent to the provision is also created.

Any changes in the present value of the estimated expenditure is added to or deducted from the cost of the assets to which it relates. The adjusted depreciable amount of the asset is then depreciated prospectively over its remaining useful life. The unwinding of the discount on the decommissioning provision is included as a finance cost.

#### Underlift/Overlift

Lifting arrangements for oil and gas produced in certain fields are such that each participant may not receive its share of the overall production in each period. The difference between cumulative entitlement and cumulative production less stock is 'underlift' or 'overlift'. Underlift and overlift are valued at market value and included within debtors ('underlift') or creditors ('overlift'). Movements during an accounting period are adjusted through revenue, such that gross profit is recognised on an entitlement basis.

#### Property, Plant and Equipment – Other

Computer equipment and fixtures, fittings and equipment are recorded at cost as tangible assets. The straight-line method of depreciation is used to depreciate the cost of these assets over their estimated useful lives. Computer equipment is depreciated over three years and fixtures, fittings and equipment over four years.

#### Inventories

Inventories are valued at the lower of cost and net realisable value. Cost is determined by the first-in first-out method and comprises direct purchase costs and transportation expenses.

#### 2. Accounting Policies continued

#### Investments

In its separate financial statements the Company recognises its investments in subsidiaries at cost less any provision for impairment.

#### **Financial Instruments**

Financial instruments comprise financial assets, cash and cash equivalents, financial liabilities and equity instruments.

#### Financial assets

Financial assets within the scope of IAS 39 are classified as either financial assets at fair value through profit or loss, or loans and receivables, as appropriate. When financial assets are recognised initially, they are measured at fair value. Transaction costs that are directly attributable to the acquisition or issue of the financial asset are capitalised unless they relate to a financial asset classified at fair value through profit and loss in which case transaction costs are expensed in the income statement.

The Group determines the classification of its financial assets at initial recognition and, where allowed and appropriate, re-evaluates this designation at each financial year end.

Financial assets at fair value through profit or loss include financial assets held for trading and derivatives. Financial assets are classified as held for trading if they are acquired for the purpose of selling in the near term.

Loans and receivables are non-derivative financial assets with fixed or determinable payments that are not quoted in an active market. After initial measurement loans and receivables are subsequently carried at amortised cost, using the effective interest rate method, less any allowance for impairment. Amortised cost is calculated by taking into account any discount or premium on acquisition over the period to maturity. Gains and losses are recognised in the income statement when the loans and receivables are de-recognised or impaired, as well as through the amortisation process.

#### Cash and cash equivalents

Cash and cash equivalents include balances with banks and short-term investments with original maturities of three months or less at the date acquired.

#### Financial liabilities

Financial liabilities include interest bearing loans and borrowings, and trade and other payables.

Obligations for loans and borrowings are recognised when the Group becomes party to the related contracts and are measured initially at the fair value of consideration received less directly attributable transaction costs.

After initial recognition, interest-bearing loans and borrowings are subsequently measured at amortised cost using the effective interest method.

Gains and losses are recognised in the income statement when the liabilities are derecognised as well as through the amortisation process.

#### Equity

Equity instruments issued by the Company are recorded in equity at the proceeds received, net of direct issue costs.

#### Provisions

Provisions are recognised when the Group has a present legal or constructive obligation as a result of past events, it is probable that an outflow of resources will be required to settle the obligation and a reliable estimate can be made of the amount of the obligation.

The Group's fair value estimate in respect of contingent consideration that may be payable following the acquisition of its interest in the Erskine Field is capitalised as an asset acquisition cost. In determining fair value it is necessary to make a series of assumptions to estimate future operating costs and other variables. Accordingly, the fair value is categorised as Level 3 in the fair value hierarchy.

#### Leases

Operating lease payments are recognised as an operating expense in the income statement on a straight line basis over the lease term.

#### 2. Accounting Policies continued

#### **Revenue Recognition**

Revenue is recognised to the extent that it is probable that the economic benefits will flow to the Group and the revenue can be reliably measured. Revenue is measured at the fair value of the consideration received or receivable and represents amounts receivable for goods provided in the normal course of business, net of discounts, customs duties and sales taxes. Revenue from oil and natural gas production is recognised on an entitlement basis for the Group's net working interest.

#### Finance Revenue

Finance revenue chiefly comprises interest income from cash deposits on the basis of the effective interest rate method and is disclosed separately on the face of the income statement.

#### **Finance Costs**

Finance costs of debt are allocated to periods over the term of the related debt using the effective interest method. Arrangement fees and issue costs are amortised and charged to the income statement as finance costs over the term of the debt.

#### **Share-Based Payment Transactions**

Employees (including directors) of the Group receive remuneration in the form of share-based payment transactions, whereby employees render services in exchange for shares or rights over shares ('equity-settled transactions').

#### Equity-settled transactions

The cost of equity-settled transactions with employees is measured by reference to the fair value at the date on which they are granted. In valuing equity-settled transactions, no account is taken of any service or performance conditions, other than conditions linked to the price of the shares of Serica Energy plc ('market conditions'), if applicable.

The cost of equity-settled transactions is recognised, together with a corresponding increase in equity, over the period in which the relevant employees become fully entitled to the award (the 'vesting period'). The cumulative expense recognised for equity-settled transactions at each reporting date until the vesting date reflects the extent to which the vesting period has expired and the Group's best estimate of the number of equity instruments that will ultimately vest. The income statement charge or credit for a period represents the movement in cumulative expense recognised as at the beginning and end of that period.

No expense is recognised for awards that do not ultimately vest, except for awards where vesting is conditional upon a market or non-vesting condition, which are treated as vesting irrespective of whether or not the market or non-vesting condition is satisfied, provided that all other performance conditions are satisfied. For equity awards cancelled by forfeiture when vesting conditions are not met, any expense previously recognised is reversed and recognised as a credit in the income statement. Equity awards cancelled are treated as vesting immediately on the date of cancellation, and any expense not recognised for the award at that date is recognised in the income statement. Estimated associated national insurance charges are expensed in the income statement on an accruals basis.

Where the terms of an equity-settled award are modified or a new award is designated as replacing a cancelled or settled award, the cost based on the original award terms continues to be recognised over the original vesting period. In addition, an expense is recognised over the remainder of the new vesting period for the incremental fair value of any modification, based on the difference between the fair value of the original award and the fair value of the modified award, both as measured on the date of the modification. No reduction is recognised if this difference is negative.

#### **Income Taxes**

Current tax, including UK corporation tax and overseas corporation tax, is provided at amounts expected to be paid using the tax rates and laws that have been enacted or substantively enacted by the balance sheet date.

Deferred tax is provided using the liability method and tax rates and laws that have been enacted or substantively enacted at the balance sheet date. Provision is made for temporary differences at the balance sheet date between the tax bases of the assets and liabilities and their carrying amounts for financial reporting purposes. Deferred tax is provided on all temporary differences except for:

#### 2. Accounting Policies continued

- temporary differences associated with investments in subsidiaries, where the timing of the reversal of the temporary differences can be controlled by the Group and it is probable that the temporary differences will not reverse in the foreseeable future; and
- temporary differences arising from the initial recognition of an asset or liability in a transaction that is not a business combination and, at the time of the transaction, affects neither the income statement nor taxable profit or loss.

Deferred tax assets are recognised for all deductible temporary differences, to the extent that it is probable that taxable profits will be available against which the deductible temporary differences can be utilised. Deferred tax assets and liabilities are presented net only if there is a legally enforceable right to set off current tax assets against current tax liabilities and if the deferred tax assets and liabilities relate to income taxes levied by the same taxation authority.

#### **Earnings Per Share**

Earnings per share is calculated using the weighted average number of ordinary shares outstanding during the period. Diluted earnings per share is calculated based on the weighted average number of ordinary shares outstanding during the period plus the weighted average number of shares that would be issued on the conversion of all relevant potentially dilutive shares to ordinary shares. It is assumed that any proceeds obtained on the exercise of any options and warrants would be used to purchase ordinary shares at the average price during the period. Where the impact of converted shares would be anti-dilutive, these are excluded from the calculation of diluted earnings.

#### New and amended standards and interpretations

The Group has adopted and applied the following standards that are relevant to its operations for the first time for the annual reporting period commencing 1 January 2017:

- Amendments to IAS 12 Income Taxes Recognition of Deferred Tax Assets for Unrealised Losses;
- Annual Improvements to IFRSs (2014 216 Cycle): IFRS 12 Disclosure of interests in other entities; and
- Disclosure Initiative Amendments IAS 7 Statement of Cash Flows.

There are no new or amended standards or interpretations effective for the first time for periods beginning on or after 1 January 2017 that had a significant impact on the financial statements.

#### Standards issued but not yet effective

Certain standards or interpretations issued but not yet effective up to the date of issuance of the Group's financial statements are listed below. This listing of standards and interpretations issued are those that the Group reasonably expects to have an impact on disclosures, financial position or performance when applied at a future date. The Group is currently assessing the impact of these standards and intends to adopt them when they become effective.

Standard	Effective year commencing on or after
IFRS 9 – Financial Instruments	1 January 2018
IFRS 15 – Revenue from Contracts with Customers	1 January 2018
IFRS 16 – Leases	1 January 2019*

<sup>\*</sup> Not yet endorsed by the EU

#### 2. Accounting Policies continued

#### **IFRS 9 Financial Instruments**

In July 2014, the IASB issued the final version of IFRS 9 Financial Instruments which replaces IAS 39 Financial Instruments: Recognition and Measurement and all previous versions of IFRS 9. The standard introduces new requirements for classification and measurement, impairment under the 'expected credit loss' ('ECL') model and hedge accounting. IFRS 9 is effective for annual periods beginning on or after 1 January 2018, with early application permitted. The Group plans to adopt the new standard on the required effective date and will not restate comparative information. During 2017, the Group has performed an impact assessment for the application of IFRS 9. This assessment is based on currently available information and may be subject to changes arising from further reasonable and supportable information being made available to the Group in 2018. The Group's receivables have a good credit rating and there has been no noted change in the credit risk of receivables in the year, therefore the Group does not believe that the new ECL impairment methodology will have a material impact on the valuation of financial assets. The Company's review of the impact of the new ECL impairment methodology on intercompany receivables is ongoing.

#### IFRS 15 Revenue from Contracts with Customers

IFRS 15 was issued in May 2014 and amended in April 2016. It establishes a single comprehensive model that will apply to revenue arising from contracts with customers. IFRS 15 will supersede the current revenue recognition guidance including IAS 18 Revenue and related interpretations when it becomes effective, for annual periods beginning on or after 1 January 2018.

Although IFRS 15 does not generally represent a change from Serica's current practice, and the impact review is ongoing, the accounting for certain contracts, such as those for underlifts and overlifts, have been identified as areas of potential change. Movements in liquids overlift/underlift currently disclosed in sales revenue (see note 4) will be classified in cost of sales.

#### **IFRS 16 Leases**

IFRS 16 Leases, issued in January 2016, sets out the principles for the recognition, measurement, presentation and disclosure of leases for both lessors and lessees. It replaces the previous leases standard IAS 17 Leases and is effective from 1 January 2019. Under the new standard all lease contracts, with limited exceptions, are recognised in financial statements by way of right of use assets and corresponding lease liabilities. Compared with the existing accounting for operating leases, it will also impact the classification and timing of expenses and consequently the classification between cash flow from operating activities and cash flow from financing activities.

Serica will not early adopt IFRS 16. The impact of the adoption of the new standard at 1 January 2019, will be dependent on factors such as Serica's lease contracts at that date and the discount rate to be applied in accordance with IFRS 16, and therefore the impact cannot be determined from the disclosure of the minimum lease payments in accordance with IAS 17 in Note 28, which are not currently material. A detailed review of Serica's contracts is under way to determine the impact of the new standard.

#### 3. Segment Information

The Group's business is that of oil & gas exploration, development and production. The Group's reportable segments are based on the location of the Group's assets.

The following tables present revenue, profit and certain asset and liability information regarding the Group's geographical reportable segments for the years ended 31 December 2017 and 2016. Costs associated with the UK corporate centre are included in the UK reportable segment. Reportable information in respect of the Group's interest in the Kambuna asset in Indonesia is disclosed as a separate segment, with income statement information for Kambuna additionally classified as 'discontinued'.

Year ended 31 December 2017	UK US\$000	Ireland US\$000	Africa US\$000	Continuing Total US\$000	Discontinued US\$000
Revenue	31,966	_	_	31,966	
Continuing operations					
Depletion	(1,710)	-	-	(1,710)	_
Other expenses	(14,215)	-	-	(14,215)	_
Pre-licence costs	(301)	(2)	-	(303)	_
E&E asset impairment/write-offs	(1,593)	_	(19)	(1,612)	
Operating and segment profit/loss	14,147	(2)	(19)	14,126	_
BKR acquisition costs <sup>(1)</sup>	(3,386)	-	_	(3,386)	_
Finance costs	(138)	-	_	(138)	_
Finance revenue	246	_	_	246	
Profit/(loss) before taxation	10,869	(2)	(19)	10,848	_
Taxation credit for the year	6,255		_	6,255	
Profit/(loss) after taxation	17,124	(2)	(19)	17,103	_
	UK US\$000	Ireland US\$000	Africa US\$000	Kambuna US\$000	Total US\$000
Other segment information:					
Other segment information: Property, plant & equipment	7,640	_	_	_	7,640
· ·	7,640 40,818	- 8,902	- 3,693	-	7,640 53,413
Property, plant & equipment	•	- 8,902 87	- 3,693 -	- - -	•
Property, plant & equipment Exploration and evaluation assets	40,818	,	- 3,693 -	-	53,413
Property, plant & equipment Exploration and evaluation assets Other assets	40,818	,	- 3,693 - 3,693	- - -	53,413 30,006
Property, plant & equipment Exploration and evaluation assets Other assets Unallocated assets	40,818	87	, 	- - -	53,413 30,006 25,577
Property, plant & equipment Exploration and evaluation assets Other assets Unallocated assets Total assets	40,818 29,919 78,377	87 8,989	3,693		53,413 30,006 25,577 116,636
Property, plant & equipment Exploration and evaluation assets Other assets Unallocated assets Total assets Segment liabilities	40,818 29,919 78,377 (14,027)	8,989 (280)	3,693		53,413 30,006 25,577 116,636 (14,340)
Property, plant & equipment Exploration and evaluation assets Other assets Unallocated assets Total assets Segment liabilities Total liabilities	40,818 29,919 78,377 (14,027)	8,989 (280)	3,693		53,413 30,006 25,577 116,636 (14,340)

#### 3. Segment Information continued

Year ended 31 December 2016	UK US\$000	Ireland US\$000	Africa US\$000	Continuing Total US\$000	Discontinued US\$000
Revenue	21,432		_	21,432	
Continuing operations					
Other expenses	(17,681)	-	_	(17,681)	(8)
Pre-licence costs	(237)	(3)	_	(240)	-
E&E asset impairment/write-offs	(7)	_	(55)	(62)	_
Operating and segment profit/loss	3,507	(3)	(55)	3,449	(8)
Finance costs	61	-	_	61	_
Finance revenue	(185)	_	_	(185)	_
Profit/(loss) before taxation	3,383	(3)	(55)	3,325	(8)
Taxation credit for the year	7,521	_	_	7,521	_
Profit/(loss) after taxation	10,904	(3)	(55)	10,846	(8)
	UK US\$000	Ireland US\$000	Africa US\$000	Kambuna US\$000	Total US\$000
Other segment information:					
Property, plant & equipment	9,078	_	_	_	9,078
Exploration and evaluation assets	41,648	8,204	3,318	_	53,170
Other assets	19,994	57	_	12	20,063
Unallocated assets					13,734
Total assets	70,720	8,261	3,318	12	96,045
Segment liabilities	(10,508)	(338)	(91)	(13)	(10,950)
					·
Total liabilities	(10,508)	(338)	(91)	(13)	(10,950)
<b>Total liabilities</b> Capital expenditure 2016:	(10,508)	(338)	(91)	(13)	(10,950)
	(10,508)	(338) 581	(91) 430	(13)	(10,950) 1,418

Unallocated assets comprise cash on deposit.

Information on major customers is provided in note 4.

#### Note (1) BKR acquisition costs

Significant transaction costs of US\$3,386,000 were expensed in 2017 on the proposed acquisition, announced on 21 November 2017, of the BKR Assets from BP. These were largely incurred on the negotiation and documentation of the transaction and on the AIM Admission Document published on 30 November 2017. It also included other consultancy and advisor fees arising throughout the process.

#### 4. Sales Revenue

	2017 US\$000	2016 US\$000
Gas sales	12,463	8,374
Oil sales	17,177	11,090
NGL sales	3,489	1,451
Movement in liquids overlift/underlift	(1,163)	517
	31,966	21,432

Gas sales revenue in 2017 arose from one key customer. In 2016 this arose from two key customers paying US\$7,581,000 and US\$793,000 respectively. All oil sales revenue in 2016 and 2017 was from one key customer.

#### 5. Cost of Sales

	2017 US\$000	2016 US\$000
Operating costs	10,958	13,586
Depletion (see note 15)	1,710	1,274
	12,668	14,860

#### 6. Analysis of Expenses by Function

	2017 US\$000	2016 US\$000
Administrative	2,244	2,062
Impairment and write-offs of E&E assets (see note 14)	1,612	62
Other	1,316	999
	5,172	3,123

#### 7. Group Operating Profit

7. Group operating From		
	2017 US\$000	2016 US\$000
This is stated after charging:		
Operating lease rentals (minimum lease payments):		
– Land and buildings	73	70
- Other		-
Total lease payments recognised as an expense	73	70

#### Depreciation, depletion and amortisation expense

There was no charge for depreciation of other property, plant and equipment in 2016 or 2017.

Depletion of oil and gas properties is classified within cost of sales.

#### 8. Auditor's Remuneration

	2017 US\$000	2016 US\$000
Audit of the Group accounts	100	86
Audit of the Company's accounts	31	27
Audit of accounts of Company's subsidiaries	11	10
Total audit fees	142	123
Other fees to auditor:		
Corporate transaction services	540	-
Other assurance fees	23	_
	563	_

Fees paid to Ernst & Young LLP and its associates for non-audit services are not disclosed in the individual accounts of the Company as Group financial statements are prepared which are required to disclose such fees on a consolidated basis.

#### 9. Staff Costs and Directors' Emoluments

#### a) Staff Costs

The average monthly number of persons employed by the Group during the year was:

	2017 No.	2016 No.
Management	4	3
Technical	1	1
Finance and administration	1	1
	6	5

	US\$000	US\$000
Staff costs for the above persons:		
Wages and salaries	1,496	1,146
Social security costs	190	143
Other pension costs	66	55
Share-based long-term incentives	98	90
	1,850	1,434
Staff costs for key management personnel:		
Short-term employee benefits	791	667
Post-employment benefits	4	_
Share-based payments	46	22
	841	689

#### 9. Staff Costs and Directors' Emoluments continued

#### b) Directors' Emoluments

The emoluments of the individual Directors were as follows. Other than fees paid to Jeffrey Harris in US\$, all sums are paid in £ sterling but are converted at an exchange rate of £1=US\$1.355 (2015: £1=US\$1.528) to US\$ being the reporting currency for the purposes of the Company's accounts.

	2017 Salary and fees US\$000	2017 Bonus US\$000	2017 Pension <sup>(4)</sup> US\$000	2017 Benefits in kind US\$000	2017 Total US\$000	2016 Total US\$000
A Craven Walker <sup>(1)</sup>	386	97	_	29	512	435
N Pike	52	-	_	-	52	54
l Vann	52	_	_	_	52	54
J Harris <sup>(2)</sup>	47	_	_	_	47	54
M Flegg <sup>(3)</sup>	40	_	4	_	44	_
	577	97	4	29	707	597

Note (1) With effect from 1 June 2015, Mr Craven Walker took the role of Executive Chairman following the departure of the two Executive directors. Under his contract as Executive Chairman he is entitled to the award of share options, share schemes and bonus.

Note (2) Jeffrey Harris resigned on 20 November 2017.

Note (3) Mitch Flegg was appointed on 21 November 2017.

Note (4) Cash in lieu of pension.

	2017	2016
Number of Directors securing benefits under defined contribution schemes during the year	1	-
Number of Directors who exercised share options		_
	US\$000	US\$000
Aggregate gains made by Directors on the exercise of options	_	-

2017

2016

The Group defines key management personnel as the Directors of the Company. There are no transactions with Directors other than their remuneration as disclosed above and those described in Note 30.

#### 10. Finance Revenue

	2017 US\$000	2016 US\$000
Bank interest receivable	246	61
Other finance revenue		
Total finance revenue	246	61
11. Finance Costs		

	2017 US\$000	2016 US\$000
Interest payable on Erskine acquisition consideration	113	179
Other interest payable	25	6
Other finance costs		
Total finance costs	138	185

#### 12. Taxation

	2017 US\$000	2016 US\$000
a) Tax (credited)/charged in the income statement		
Channe for the const		
Charge for the year	_	_
Adjustment in respect of prior years		
Total current income tax charge	-	_
Deferred tax		
Origination and reversal of temporary differences in the current year	-	-
Adjustment in respect of prior years	(6,255)	(8,008)
Adjustment to reflect tax rate changes in recognition of deferred tax		487
Total deferred tax credit	(6,255)	(7,521)
Tax credit in the income statement	(6,255)	(7,521)

### b) Reconciliation of the total tax (credit)/charge

The tax in the income statement for the year differs from the amount that would be corporation tax in the UK of expected by applying the standard UK corporation tax rate for the following reasons:

	2017 US\$000	2016 US\$000
Accounting profit before taxation – continuing ops	10,848	3,325
Accounting loss before taxation – discontinued ops	-	(8)
Accounting profit before taxation	10,848	3,317
Expected tax charge at standard UK corporation tax rate of 19.25% (2016 – 20%)	2,088	663
Impact of higher tax rates on ring fence profits	2,634	1,112
Expenses not deductible for tax purposes	1,417	88
Unrecognised tax losses	82	373
Utilisation of tax losses not previously recognised	(6,218)	(2,229)
Different foreign tax rates	(3)	(7)
Adjustment to reflect tax rate changes	-	487
Recognition of losses not previously recognised	(6,255)	(8,008)
Tax credit reported in the income statement	(6,255)	(7,521)

#### 12. Taxation continued

#### c) Recognised and unrecognised tax losses

Following the acquisition of a producing UK asset in 2015, the Group has recognised a deferred tax asset of US\$16.2 million (2016: US\$10.0 million) in respect of certain carried forward losses that are expected to be utilised in the foreseeable future to offset the taxable profits that the acquired asset is expected to generate.

The Group has UK ring fence tax losses of US\$146.5 million available as at 31 December 2017 (2016: US\$165.6 million) which form part of total UK tax losses of approximately US\$176.1 million (2016: US\$194.6 million) that are available indefinitely for offset against future trading profits of the companies in which the losses arose. Of this amount US\$47.8 million (2016: US\$50.3 million) has been set off against taxable temporary differences. The benefit of approximately US\$87.8 million (2016: US\$119.5 million) of tax losses has not been recognised in these consolidated statements which reflects the extent of the total available UK tax losses that have not either been recognised in the net deferred tax asset or set against a deferred tax liability arising.

#### d) Deferred tax

The deferred tax included in the balance sheet is as follows:

	2017 US\$000	2016 US\$000
Deferred tax liability:		
Temporary differences on capital expenditure	(19,138)	(20,104)
Deferred tax liability	(19,138)	(20,104)
Deferred tax asset:		
Temporary difference on future recoverable costs	_	_
Tax losses carried forward	35,347	30,058
Deferred tax asset	35,347	30,058
Net deferred tax asset	16,209	9,954
The deferred tax in the Group income statement is as follows:		
	2017 US\$000	2016 US\$000
Deferred tax in the income statement:		
Temporary differences on capital expenditure	(966)	(4,702)
Temporary difference on future recoverable costs	_	_
Tax losses carried forward	(5,289)	(2,819)
Deferred income tax credit	(6,255)	(7,521)

#### e) Changes to UK corporation tax legislation

The main rate of UK corporation tax changed from 20% to 19% on 1 April 2017 and will change to 18% on 1 April 2020. The UK Finance Bill 2016 includes a reduction of the UK corporation tax rate to 17% on 1 April 2020. This will replace the 18% UK corporation tax rate that is currently legislated to take effect.

In March 2016 it was announced that the rate of SC would be reduced from 20% to 10% with effect from 1 January 2016. This was substantively enacted on 6 September 2016 and reduced the headline rate of tax to 40% for ring-fenced trading profits.

#### **12. Taxation** continued

#### f) Unrecognised deferred tax liability

In 2017 and 2016 there are no material temporary differences associated with investments with subsidiaries for which deferred tax liabilities have not been recognised.

#### g) Company

The Company has US\$29.2 million (2016: US\$ 28.7 million) of UK corporation tax losses which are not recognised as deferred tax assets.

#### 13. Earnings Per Share

Basic earnings or loss per ordinary share amounts are calculated by dividing net profit or loss for the year attributable to ordinary equity holders of the parent by the weighted average number of ordinary shares outstanding during the year.

Diluted earnings per share amounts are calculated by dividing the net profit attributable to ordinary equity holders of the Company by the weighted average number of ordinary shares outstanding during the year plus the weighted average number of ordinary shares that would be issued on the conversion of dilutive potential ordinary shares into ordinary shares.

The following reflects the income and share data used in the basic and diluted earnings per share computations:

	2017 US\$000	2016 US\$000
Net profit from continuing operations	17,103	10,846
Net profit attributable to equity holders of the parent	17,103	10,838
	2017 '000	2016 '000
Basic weighted average number of shares	263,679	263,679
Diluted weighted average number of shares	266,724	264,358
	2017 US\$	2016 US\$
Basic EPS on profit on continuing operations (US\$)	0.06	0.04
Diluted EPS on profit on continuing operations (US\$)	0.06	0.04
Basic EPS on profit for the year (US\$)	0.06	0.04
Diluted EPS on profit for the year (US\$)	0.06	0.04

#### 14. Exploration and Evaluation Assets

Group	Total US\$000
Cost:	
1 January 2016	64,378
Additions	1,418
Write-offs	(62)
31 December 2016	65,734
Additions	1,855
Write-offs	(1,612)
31 December 2017	65,977
Provision for impairment:	
1 January 2016	(12,564)
Impairment reversal for the year	-
31 December 2016	(12,564)
Impairment reversal for the year	-
31 December 2017	(12,564)
Net book amount:	
31 December 2017	53,413
31 December 2016	53,170
1 January 2016	51,814

The aggregate impairment and write-off charge against E&E assets in 2017 was US\$1.6 million (2016: US\$0.1 million). This comprised a US\$1.5 million charge following the relinquishment of UK Licence P1482 (containing the Doyle prospect) in 1H 2017, other minor UK asset write-offs and a final minor charge against costs incurred on the Sidi Moussa block in Morocco.

#### Company

The Company has no E&E assets.

#### 15. Property, Plant and Equipment

Group	Oil and gas properties US\$000
Cost:	
1 January 2016	10,235
Additions	1,458
31 December 2016	11,693
Additions	272
31 December 2017	11,965
Depreciation and depletion:	
1 January 2016	1,341
Charge for the year (note 5)	1,274
31 December 2016	2,615
Charge for the year (note 5)	1,710
31 December 2017	4,325
Net book amount:	
31 December 2017	7,640
31 December 2016	9,078
1 January 2016	8,894

In June 2015, Serica Energy (UK) Limited acquired an 18% non-operated interest in the Erskine field located in the UK Central North Sea. This was treated as an asset acquisition. The total acquisition cost initially recorded was US\$10.2 million (comprising cash consideration of US\$8.885 million and non-cash consideration of US\$1.35 million) which reflected the headline price plus internal transition costs less net income attributable to the interest from the effective date of 1 January 2014. Additions of US\$0.3 million during 2017 (2016: US\$1.5 million) comprise US\$0.5 million (2016: US\$2.2 million) relating to the Company's estimate of contingent payments due to BP (see note 23) partially offset by other pre-completion date adjustments and revisions.

#### Other

Depletion charges on oil and gas properties are classified within 'cost of sales'.

### Company

The Company has no property, plant and equipment.

#### 16. Investments

Company – Investment in subsidiaries	Total US\$000
Cost:	
As at 1 January 2016 and 2017	134,034
Increase in investment	-
As at 31 December 2017	134,034
Provision for impairment:	
As at 1 January 2016 and 2017	(132,684)
Impairment charge for the year	-
As at 31 December 2017	(132,684)
Net book amount:	
31 December 2017	1,350
31 December 2016	1,350
1 January 2016	1,350

In the Company financial statements, the cost of the investment acquired on an historic reorganisation in 2005 was calculated with reference to the market value of Serica Energy Corporation as at the date of the reorganisation. As a UK company, under Section 612 of the Companies Act 2006, the Company is entitled to merger relief on its share reorganisation with Serica Energy Corporation, and the excess of US\$112,174,000 over the nominal value of shares issued (US\$7,475,000) has been credited to a merger reserve. Following the impairment charges recorded in 2010 and 2013 against the Company's investment in subsidiary undertakings, all amounts initially credited to the merger reserve have been eliminated.

Management has assessed the carrying value of investments in subsidiaries in the parent company balance sheet for impairment by reference to the recoverable amount. The reduction of US\$17,909,000 (2016: US\$12,954,000) in provision for impairment against amounts owed by Group undertakings (see note 18) has been made following an increase in value attributed to certain of the oil and gas assets held by the Company's subsidiary undertakings.

#### **16. Investments** continued

Details of the investments in which the Group and the Company (unless indicated) hold 20% or more of the nominal value of any class of share capital are as follows:

Name of company:	Holding	Nature of business	% voting rights and shares held 2017	% voting rights and shares held 2016
Serica Holdings UK Ltd	Ordinary	Holding	100	100
Serica Energy Holdings BV (i & iii)	Ordinary	Holding	100	100
Serica Energy (UK) Ltd (i)	Ordinary	E&P	100	100
Serica Energy Slyne BV (i & iii)	Ordinary	Exploration	100	100
Serica Energy Rockall BV (i & iii)	Ordinary	Exploration	100	100
Serica Energy Namibia BV (i & iii)	Ordinary	Exploration	100	100
Serica Sidi Moussa BV (i & iii)	Ordinary	Exploration	100	100
Serica Foum Draa BV (i & iii)	Ordinary	Dormant	100	100
Serica Glagah Kambuna BV (i & iii)	Ordinary	Dormant	100	100
Serica Energy Corporation (i & ii)	Ordinary	Dormant	100	100
APD Ltd (i & ii)	Ordinary	Dormant	100	100
PDA Asia Ltd (i & ii)	Ordinary	Dormant	100	100
PDA (Lematang) Ltd (i)	Ordinary	Dormant	100	100
Serica UK Exploration Ltd (i)	Ordinary	Dormant	100	100
Serica Walvis Namibia BV (i & iii)	Ordinary	Dormant	100	100

<sup>(</sup>i) Held by a subsidiary undertaking

The registered office of the Company's subsidiaries incorporated in the UK is 52 George Street, London, W1U 7EA.

The registered office of the Company's subsidiaries incorporated in the Netherlands is Hoogoorddreef 15, 1101 BA Amsterdam, The Netherlands.

The registered office of APD Ltd and PDA Asia Ltd is P.O. Box 957, Offshore Incorporations Centre, Road Town, Tortola, British Virgin Islands. The registered office of Serica Energy Corporation is P.O. Box 71, Road Town, Tortola, British Virgin Islands.

#### 17. Inventories

	Group		Company	
	2017 US\$000	2016 US\$000	2017 US\$000	2016 US\$000
Materials and spare parts	453	401	_	_
	453	401	_	-

Inventories are valued at the lower of cost and net realisable value. Cost is determined by the first-in first-out method and comprises direct purchase costs and transportation expenses.

<sup>(</sup>ii) Incorporated in the British Virgin Islands

<sup>(</sup>iii) Incorporated in the Netherlands

#### 18. Trade and Other Receivables

	Group		Com	pany
	2017 US\$000	2016 US\$000	2017 US\$000	2016 US\$000
Due within one year:				
Amounts owed by Group undertakings	=	-	82,380	69,829
Trade receivables	1,208	4,265	-	-
Amounts recoverable from JV partners	100	1,909	-	-
Other receivables	784	143	676	138
Prepayments and accrued income	182	182	213	174
Liquids underlift		350	_	
	2,274	6,849	83,269	70,141

Trade receivables at 31 December 2017 arose from four (2016: four) customers.

None of the Group's receivables are considered impaired and there are no financial assets past due but not impaired at the year end. The Directors consider the carrying amount of trade and other receivables approximates to their fair value.

Management considers that there are no unreasonable concentrations of credit risk within the Group or Company.

At the reporting date the amounts owed by Group undertakings to the Company are disclosed net of an impairment of US\$49,124,000 (2016: US\$67,033,000) – see note 16.

#### 19. Financial Assets and Liabilities

	Group		Company	
	2017 US\$000	2016 US\$000	2017 US\$000	2016 US\$000
Financial assets - current				
Derivative financial instruments	2,670	_	_	-
	2,670	_	_	-
Financial liabilities – non current				
BKR prepayment facility	3,825	_	_	-
	3,825	_	-	-

#### Derivative financial instruments

The Group enters into derivative financial instruments with various counterparties. The gas put option commodity contract with BP (fair value hierarchy level 2) is measured based on a consensus of mid-market values from third party providers based on the Black Scholes model with inputs of observable spot commodities price, interest rates and the volatility of the commodity.

#### **BKR** prepayment facility

Non-current liabilities of US\$3.8 million as at 31 December 2017 represent amounts drawn under the prepayment facility made between Serica and BP Gas and dated 21 November 2017. Under this facility, BP Gas has agreed to provide for drawings to cover the initial consideration and cost of premiums payables for gas price puts (hedging instruments which set a floor price for certain volumes of gas production) which have been purchased by Serica in conjunction with signing the acquisition agreement. The prepayment facility of up to £16 million carries interest at one-month LIBOR plus 4.5% per annum compounded monthly and added to the outstanding amount and has a maximum duration of three years from initial drawings. Repayments will commence six months after completion and be based on 35% of Serica's retained share of gas sales revenues from the BKR Assets including any price related hedging gains and after deduction of those proportions due to BP under the Net Cash Flow Sharing Deed.

#### 20. Cash and Term Deposits

	Group		Company	
	2017 US\$000	2016 US\$000	2017 US\$000	2016 US\$000
Cash at bank and in hand	8,400	2,859	4,682	332
Short-term deposits	19,879	13,734	14,030	13,734
Cash and cash equivalents	28,279	16,593	18,712	14,066
Term deposits	5,698	-	1,350	-
	33,977	16,593	20,062	14,066

As at 31 December 2017, the cash balance of US\$28.3 million contains an amount of US\$3.1 million that is secured against a bank guarantee given in respect of operational and capital expenditure to be carried out during 2018 on the Erskine field in the UK. The funds are freely transferrable but alternative collateral would need to be put in place to replace the cash security.

Cash at bank earns interest at floating rates based on daily bank deposit rates. Short-term deposits and term deposits are made for varying periods of between one and ninety-five days depending on the immediate cash requirements of the Group, and earn interest at the respective short to medium term deposit rates. The Group's exposure to credit risk arises from potential default of a counterparty, with a maximum exposure equal to the carrying amount. The Group seeks to minimise counterparty credit risks by only depositing cash surpluses with major banks of high quality credit standing, and spreading the placement of funds over a range of institutions.

Financial institutions, and their credit ratings, which held greater than 10% of the Group's cash and short-term deposits at the balance sheet date were as follows:

		Gro	up	Com	pany
	S&P credit rating	2017 US\$000	2016 US\$000	2017 US\$000	2016 US\$000
Barclays Bank plc	A-2	18,198	8,835	5,663	6,328
Lloyds Bank plc	A-1	15,748	7,738	14,399	7,738

For the purposes of the consolidated and Company cash flow statement, cash and cash equivalents exclude term deposits of US\$5,698,000 and US\$1,350,000 respectively from the above amounts at 31 December 2017 (2016: US\$nil).

#### 21. Trade and Other Payables

	Group		Company	
	2017 US\$000	2016 US\$000	2017 US\$000	2016 US\$000
Current:				
Trade payables	2,202	246	1,898	194
Other payables	1,838	2,749	487	268
Liquids overlift	813	-	-	-
BP consideration liability	2,972	2,882	_	-
	7,825	5,877	2,385	462

The BP consideration liability of US\$3.0 million as at 31 December 2017 is the final tranche of outstanding Erskine asset consideration payable to BP on or before 1 July 2018. As at 31 December 2016, the aggregate outstanding sum was payable in two tranches of US\$2.8 million plus accrued interest on 1 July 2017 and 1 July 2018 respectively.

#### 22. Trade and Other Payables - Non current

	Group		Company	
	2017 US\$000	2016 US\$000	2017 US\$000	2016 US\$000
BP consideration liability (see note 21)		2,883	-	_
	_	2,883	-	_
	-			

#### 23. Provisions

Group	2017 US\$000	2016 US\$000
	0.700	
As at 1 January	2,190	_
Unwinding of discount	_	_
Additions	500	2,190
As at 31 December	2,690	2,190
Provisions are allocated between current and non-current as follows:		
Provisions - current	2,234	-
Provisions - non-current	456	2,190
As at 31 December	2,690	2,190

Under the terms of the Erskine acquisition, certain contingent payments may be made by Serica related to savings in field operating costs. The current fair value estimated provision for these amounts is US\$2.7 million which has been capitalised as an asset acquisition cost (see note 15). Uncertainties currently exist as to the quantification of any final payment.

No provision for decommissioning liabilities for the Erskine field is recorded as at 31 December 2016 or 2017 as the Group's current estimate for such costs is under the agreed capped level to be funded by BP. This has been fixed at a gross £174.0 million (£31.32 million net to Serica) with this figure adjusted for inflation.

#### Company

The Company has no provisions.

#### 24. Financial Instruments

The Group's financial instruments comprise cash and cash equivalents, bank loans and borrowings, accounts payable and accounts receivable. It is management's opinion that the Group is not exposed to significant interest, credit or currency risks arising from its financial instruments other than as discussed below:

- Serica has exposure to interest rate fluctuations on its cash deposits and the BP consideration liability; given the level of expenditure plans over 2018/19 this is managed in the short-term through selecting treasury deposit periods of one to three months. Cash and treasury credit risks are mitigated through spreading the placement of funds over a range of institutions each carrying acceptable published credit ratings to minimise concentration and counterparty risk.
- Where Serica operates joint ventures on behalf of partners it seeks to recover the appropriate share of costs from these third parties. The majority of partners in these ventures are well established oil and gas companies. In the event of non payment, operating agreements typically provide recourse through increased venture shares.
- Serica retains certain non US\$ cash holdings and other financial instruments relating to its operations. The US\$ reporting currency value of these may fluctuate from time to time causing reported foreign exchange gains and losses. Serica maintains a broad strategy of matching the currency of funds held on deposit with the expected expenditures in those currencies. Management believes that this mitigates most of any actual potential currency risk from financial instruments.
- It is management's opinion that the fair value of its financial instruments approximate to their carrying values, unless otherwise noted.

#### Interest Rate Risk Profile of Financial Assets and Liabilities

The interest rate profile of the financial assets and liabilities of the Group as at 31 December is as follows:

# Group Year ended 31 December 2017

	Within 1 year US\$000	1–2 years US\$000	2–5 years US\$000	Total US\$000
Fixed rate				
Short-term deposits	19,879	-	-	19,879
Term deposits	5,698	-	_	5,698
				25,577
	Within 1 year US\$000	1–2 years US\$000	2–5 years US\$000	Total US\$000
Floating rate				
Cash	8,400	-	_	8,400
BP consideration liability	(2,972)	-	-	(2,972)
BKR facility	-	(3,825)	-	(3,825)
				1,603
Year ended 31 December 2016				
	Within 1 year US\$000	1–2 years US\$000	2–5 years US\$000	Total US\$000
Fixed rate				
Short-term deposits	13,734	-	_	13,734
				13,734
	Within 1 year US\$000	1–2 years US\$000	2–5 years US\$000	Total US\$000
Floating rate				
Cash	2,859	-	-	2,859
BP consideration liability	(2,882)	(2,883)	-	(5,765)
				(2,906)

#### 24. Financial Instruments continued

The following table demonstrates the sensitivity of finance revenue and finance costs to a reasonably possible change in interest rates, with all other variables held constant, of the Group's profit before tax (through the impact on fixed rate short-term deposits and applicable bank loans).

	Effect on profit before tax 2017	Effect on profit before tax 2016
Increase/decrease in interest rate	US\$000	US\$000
+0.75%	186	88
-0.75%	(186)	(88)

The other financial instruments of the Group that are not included in the above tables are non-interest bearing and are therefore not subject to interest rate risk.

The interest rate profile of the financial assets and liabilities of the Company as at 31 December is as follows:

#### Company

#### Year ended 31 December 2017

	Within 1 year US\$000	1–2 years US\$000	2–5 years US\$000	Total US\$000
Fixed rate				
Short-term deposits	14,030	_	-	14,030
Term deposits	1,350	_	-	1,350
				15,380
	Within 1 year US\$000	1–2 years US\$000	2–5 years US\$000	Total US\$000
Floating rate				
Cash	4,682	_	-	4,682
				4,682
Year ended 31 December 2016	Market to 2 and a	10	2.5	7.4.1
	Within 1 year US\$000	1–2 years US\$000	2–5 years US\$000	Total US\$000
Fixed rate	-			
Short-term deposits	13,734	_	_	13,734
				13,734
	Within 1 year US\$000	1–2 years US\$000	2–5 years US\$000	Total US\$000
Floating rate				
Cash	332	_	-	332

#### Credit risk

The Group's and Company's exposure to credit risk relating to financial assets arises from the default of a counterparty with a maximum exposure equal to the carrying value as at the balance sheet date. The Group's oil and gas sales are all contracted with well established oil and gas or energy companies. Also, where Serica operates joint ventures on behalf of partners it seeks to recover the appropriate share of costs from the third party counterparties. The majority of partners in these ventures are well established oil and gas companies. In the event of non-payment, operating agreements typically provide recourse through increased venture shares. Cash and treasury credit risks are mitigated through spreading the placement of funds over a range of institutions each carrying acceptable published credit ratings to minimise counterparty risk.

#### 24. Financial Instruments continued

#### Foreign currency risk

The Group enters into transactions denominated in currencies other than its US dollar reporting currency. Non-US\$ denominated balances, subject to exchange rate fluctuations, at year-end were as follows:

	Group		Company	
	2017 US\$000	2016 US\$000	2017 US\$000	2016 US\$000
Cash and cash equivalents:				
Pounds sterling	11,416	3,368	7,076	1,377
Norwegian kroner	9	8	_	-
Euros	31	19	-	-
Accounts receivable:				
Pounds sterling	3,619	4,017	676	29
Trade and other payables:				
Pounds sterling	7,208	2,457	2,307	421
Euros	443	377	64	58

The following table demonstrates the Group's sensitivity to a 10% increase or decrease in the US Dollar against the Pound sterling. The sensitivity analysis includes only foreign currency denominated monetary items and adjusts their translation at the year-end for a 10% change in the foreign currency rate.

Increase/decrease in foreign exchange rate	Effect on profit before tax 2017 US\$000	Effect on profit before tax 2016 US\$000
10% strengthening of US\$ against £GBP	783	493
10% weakening of US\$ against £GBP	(783)	(493)

#### Liquidity risk

The table below summarises the maturity profile of the Group and Company's financial liabilities at 31 December 2017 based on contractual undiscounted payments. Financial liabilities (see note 19) are assumed to be repayable by mid-2019. The Group monitors its risk to a potential shortage of funds by monitoring the maturity dates of existing debt.

#### Group Year ended 31 December 2017

	Within 1 year US\$000	1–2 years US\$000	2–5 years US\$000	Total US\$000
Trade and other payables	7,825	_	-	7,825
Financial liabilities	-	4,117	-	4,117
Year ended 31 December 2016				
	Within 1 year US\$000	1–2 years US\$000	2–5 years US\$000	Total US\$000
Trade and other payables	5,877	2,883	_	8,760

24. Financial Instruments continued

Company

Year ended 31 December 2017

	Within 1 year	1–2 years	2–5 years	Total
	US\$000	US\$000	US\$000	US\$000
Trade and other payables	2,385	-	_	2,385
Year ended 31 December 2016	Within 1 year	1–2 years	2–5 years	Total
	US\$000	US\$000	US\$000	US\$000
Trade and other payables	462	_	_	462

#### Commodity price risk

The Group is exposed to commodity price risk. Where and when appropriate the Group will put in place suitable hedging arrangements to mitigate the risk of a fall in commodity prices.

During 2016, 9% of the Group's gas production was sold at fixed prices under a contract which expired on 30 September 2016. All gas production is now sold at prices linked to the spot market. All oil and NGL production was sold at prices linked to the spot market.

At 31 December 2017, the Group held put options covering 2018, 2019 and 1H 2020 daily volumes of 230,000, 240,000 and 160,000 therms per day respectively, of gas at floor prices of 35 pence per therm.

At 31 December 2017, the Group held put options, which place no ceiling on sales prices, giving coverage for daily volumes of 900 barrels of oil at a floor price of US\$55 per barrel to end Q1 2018.

#### Fair values of financial assets and liabilities

Management assessed that the fair values of cash and short-term deposits, trade receivables, trade payables, other current liabilities and the non-current financial liability under the BKR prepayment facility approximate their carrying amounts largely due to the short-term maturities of these instruments. As such the fair value hierarchy is not provided.

#### Capital management

The primary objective of the Group's capital management is to maintain appropriate levels of funding to meet the commitments of its forward programme of exploration, production and development expenditure, and to safeguard the entity's ability to continue as a going concern and create shareholder value. At 31 December 2017, capital employed of the Group amounted to US\$106.1 million (comprised of US\$102.3 million of equity shareholders' funds and US\$3.8 of borrowings), compared to US\$85.1 million at 31 December 2016 (comprised of US\$85.1 million of equity shareholders' funds and US\$nil of borrowings).

At 31 December 2017, capital employed of the Company amounted to US\$102.3 million (comprised of US\$102.3 million of equity shareholders' funds and US\$nil of borrowings), compared to US\$85.1 million at 31 December 2016 (comprised of US\$85.1 million of equity shareholders' funds and US\$nil of borrowings).

### 25. Equity Share Capital

The concept of authorised share capital was abolished under the Companies Act 2006 and shareholders approved the adoption of new Articles of Association at the 2010 Annual General Meeting which do not contain any reference to authorised share capital.

As at 31 December 2017, the share capital of the Company comprised one "A" share of £50,000 and 263,679,039 ordinary shares of US\$0.10 each. The "A" share has no special rights.

The balance classified as total share capital includes the total net proceeds (both nominal value and share premium) on issue of the Group and Company's equity share capital, comprising US\$0.10 ordinary shares and one 'A' share.

Allotted, issued and fully paid: Group	Number	Share capital US\$000	Share premium US\$000	Total Share capital US\$000
Стоир	Number	034000	034000	034000
As at 1 January 2016 and 2017	263,679,040	26,458	202,850	229,308
Shares issued	-	-	-	-
As at 31 December 2017	263,679,040	26,458	202,850	229,308
Allotted, issued and fully paid:	Number	Share capital	Share premium	Total Share capital
Allotted, issued and fully paid:  Company	Number			
,	Number 263,679,040	capital	premium	Share capital
Company		capital US\$000	premium US\$000	Share capital US\$000

66,000 ordinary shares were issued in February 2018 and as at 9 April 2018 the issued voting share capital of the Company is 263,745,039 ordinary shares and one "A" share.

# NOTES TO THE FINANCIAL STATEMENTS CONTINUED

26. Additional Cash Flow Information
Analysis of Group net cash:
Year ended 31 December 2017

	1 January 2017 US\$000	Cash flow US\$000	Non-cash movements US\$000	31 December 2017 US\$000
Cash	2,859	5,351	190	8,400
Short-term deposits	13,734	5,696	449	19,879
	16,593	11,047	639	28,279
Year ended 31 December 2016				
	1 January 2016 US\$000	Cash flow US\$000	Non-cash movements US\$000	31 December 2016 US\$000
Cash	14,159	(11,103)	(197)	2,859
Short-term deposits	7,443	7,031	(740)	13,734
	21,602	(4,072)	(937)	16,593
Analysis of Company net cash: Year ended 31 December 2017	1 January 2016	Cash flow	Non-cash movements	31 December 2016
	US\$000	US\$000	US\$000	US\$000
Cash	332	4,248	104	4,684
Short-term deposits	13,734	(16)	310	14,028
	14,066	4,232	414	18,712
Year ended 31 December 2016				
	1 January 2016 US\$000	Cash flow US\$000	Non-cash movements US\$000	31 December 2016 US\$000
Cash	6,287	(5,927)	(28)	332
Short-term deposits	7,443	7,031	(740)	13,734
	13,730	1,104	(768)	14,066

#### 27. Share-Based Payments

The Company operates three discretionary incentive share option plans: the Serica Energy Plc Long Term Incentive Plan (the "LTIP"), which was adopted by the Board on 20 November 2017 which permits the grant of share-based awards, the 2017 CSOP, which was adopted by the Board on 20 November 2017, and the Serica 2005 Option Plan, which was adopted by the Board on 14 November 2005. Awards can no longer be made under the Serica 2005 Option Plan, however, options remain outstanding under the Serica 2005 Option Plan. The LTIP and the 2017 CSOP together are known as the "Discretionary Plans". The Board has not yet made any grants under the 2017 CSOP but announced in November 2017 that certain share awards, detailed below, under the LTIP would be granted in due course.

A separate plan, the Serica Energy plc Company Share Option Plan ("2016 CSOP"), was approved for adoption at the Company's AGM in June 2016, but this was terminated with effect from 29 November 2017 following the adoption of two further discretionary plans on 20 November 2017, and there are no outstanding options under the 2016 CSOP.

The Discretionary Plans will govern all future grants of options by the Company to Directors, officers, key employees and certain consultants of the Group. The Directors intend that the maximum number of ordinary shares which may be utilised pursuant to the Discretionary Plans will not exceed 10% of the issued ordinary shares of the Company from time to time in line with the recommendations of the Association of British Insurers.

The objective of these plans is to develop the interest of Directors, officers, key employees and certain consultants of the Group in the growth and development of the Group by providing them with the opportunity to acquire an interest in the Company and to assist the Company in retaining and attracting executives with experience and ability.

#### Serica 2005 Option Plan

As at 31 December 2017, the Company has granted 24,332,460 options under the Serica 2005 Option Plan, 8,196,330 of which are currently outstanding. 400,000 of these options were granted to a consultant subject to performance conditions, and the 2,500,000 options granted to a director in July 2015 were all awarded at prices higher than the current market price at the time of the grant to establish firm performance targets.

The Company calculates the value of share-based compensation using a Black-Scholes option pricing model (or other appropriate model for those Directors' options subject to certain market conditions) to estimate the fair value of share options at the date of grant. There are no cash settlement alternatives. The estimated fair value of options is amortised to expense over the options' vesting period. US\$98,000 has been charged to the income statement in continuing operations for the year ended 31 December 2017 (2016: US\$90,000) and a similar amount credited to the share-based payments reserve, classified as 'Other reserve' in the Balance Sheet. A charge of US\$46,000 (2016: US\$22,000) of the total continuing operations charge was in respect of key management personnel (defined in note 9). The charge of US\$98,000 expensed in 2017 includes an amount of US\$50,000 (US\$25,000 attributable to key management personnel) in relation to awards that are to be granted under the LTIP in 2018 and detailed below. This charge was attributable for the December 2017 period as the relevant Directors and employees were considered to be rendering services in consideration for awards that were deemed as granted at that time under IFRS2.

No options were granted in 2016 or 2017 under the Serica 2005 Option Plan.

The following table illustrates the number and weighted average exercise prices (WAEP) of, and movements in, share options during the year:

Serica 2005 option plan	2017 Number	2017 WAEP £	2016 Number	2016 WAEP £
Outstanding as at 1 January	8,466,330	0.28	8,601,330	0.30
Granted during the year	_	_	_	_
Expired during the year	(270,000)	1.036	(135,000)	1.035
Outstanding as at 31 December	8,196,330	0.25	8,466,330	0.28
Exercisable as at 31 December	4,196,330	0.38	4,016,330	0.46

### **NOTES TO THE FINANCIAL STATEMENTS** CONTINUED

### 27. Share-Based Payments continued

The weighted average remaining contractual life of options outstanding as at 31 December 2017 is 5.6 years (2016: 6.4 years).

For the Serica 2005 option plan, the exercise price for outstanding options at the 2017 year-end ranges from £0.07 to £1.04 (2016: £0.07 to £1.04).

As at 31 December 2017, the following director and employee share options were outstanding:

		Exercise cost
Expiry Date	Amount	£
March 2018	318,000	238,500
January 2020	1,155,000	785,400
April 2021	50,000	15,685
January 2022	1,123,330	240,112
October 2022	400,000	116,000
January 2023	300,000	81,750
November 2023	400,000	72,000
January 2024	450,000	58,500
June 2025	1,500,000	99,000
July 2025	1,000,000	120,000
July 2025	1,000,000	180,000
July 2025	500,000	120,000

In February 2018, 66,000 share options under the Serica 2005 Option Plan were exercised and in March 2018 252,000 share options expired.

### Long Term Incentive Plan

The Company has announced that the following awards are deemed as granted under IFRS2 to certain Directors and employees under the LTIP.

Director/Employees	Total number of shares deemed granted subject to Deferred Bonus Share Awards
Antony Craven Walker	225,000
Mitch Flegg	225,000
Employees below Board level (in aggregate)	575,000
	1,025,000

Deferred Bonus Share Awards involve the deferral of bonuses into awards over shares in the Company. They are structured as nil-cost options and may be exercised up until the fifth anniversary of the date of grant. They will vest on the later of the date of completion of the BKR Asset acquisition and 31 January 2019. They are not subject to performance conditions; however, they are conditional on completion of the BKR Acquisition, subject to the Board determining otherwise.

Total number of shares deemed granted subject to Performance Share Awards
1,500,000
1,500,000
2,250,000
5,250,000
_

#### 27. Share-Based Payments continued

Performance Share Awards are subject to performance conditions based on average share price growth targets to be measured by reference to dealing days in the period of 90 days ending immediately prior to expiry of a three-year performance starting on the date of grant of a Performance Share Award. Performance Share Awards are structured as nil-cost options and may be exercised up until the tenth anniversary of the date of grant. They are not subject to completion of the BKR Acquisition.

#### 28. Commitments under Operating Leases

#### Operating lease agreements where the Group is lessee

At 31 December 2017 the Group has entered into commercial leases in respect of the rental of office premises and office equipment.

Future minimum rentals payable under non-cancellable operating leases are as follows:

	Group		Company	
	2017 US\$000	2016 US\$000	2017 US\$000	2016 US\$000
Not later than one year	74	14	74	-
Later than one year and not later than five years		-	-	
	74	14	74	_

In March 2017, the Group entered into an extension of its existing London office operating lease with a minimum commitment of a rolling three-month period.

In December 2017, the Group entered into a new and additional office operating lease with a minimum commitment period until June 2018.

### 29. Capital Commitments and Contingencies

At 31 December 2017, other amounts contracted for but not provided in the financial statements for the acquisition of exploration and evaluation assets amounted to US\$nil for the Group and US\$nil for the Company (2016: US\$nil and US\$nil respectively).

The Company also has obligations to carry out defined work programmes on its oil and gas properties, under the terms of the award of rights to these properties. The Company is not obliged to meet other joint venture partner shares of these programmes.

### Non-Erskine commitments

The Group has no significant exploration commitments.

Other less material minimum obligations include G&G, seismic work and ongoing licence fees in the UK, Namibia and Ireland.

### Erskine field commitments

The Erskine field acquisition has brought certain financial commitments. Net revenues from the Erskine field are expected to assist Serica in building its cash resources over coming months and years, but the Group has an obligation to pay to BP the remaining tranche of US\$2.775 million (excluding interest) cash consideration on or before 1 July 2018.

### Other

The Group occasionally has to provide security for a proportion of its future obligations to defined work programmes or other commitments. As at 31 December 2017, the cash balance of US\$28.3 million contains an amount of US\$3.1 million that is secured against a bank guarantee given in respect of operational and capital expenditure to be carried out during 2018 on the Erskine field in the UK. The funds are freely transferrable but alternative collateral would need to be put in place to replace the cash security. No such obligations and cash collateral existed as at 31 December 2016.

Where the Company enters into financial guarantee contracts and guarantees the indebtedness of other companies within the Group, the Company considers these to be insurance arrangements, and accounts for them as such. In this respect, the Company treats the guarantee contract as a contingent liability until such time that it becomes probable that the Company will be required to make a payment under the guarantee.

## **NOTES TO THE FINANCIAL STATEMENTS** CONTINUED

### 30. Related Party Transactions and Transactions with Directors

There are no related party transactions, or transactions with Directors that require disclosure except for the remuneration items disclosed in the Directors Report and note 9 above. These disclosures include the compensation of key management personnel.

The Company's related parties consist of its subsidiaries and the transactions and amounts due to/due from them are disclosed in the accompanying notes to the Company financial statements.

### **RESERVES**

# Group Proved plus Probable Reserves – Unaudited

United Kingdom	Oil mmbbl	Gas bcf	Total Oil mmbbl	Total Gas bcf	Total Oil & gas mmboe
At 1 January 2016	2.4	10.8	2.4	10.8	4.2
Acquisitions	_	1.4	_	1.4	0.2
Production	(0.3)	(1.8)	(0.3)	(1.8)	(0.6)
At 31 December 2016	2.1	10.4	2.1	10.4	3.8
Revisions	(0.1)	0.6	(O.1)	0.6	-
Production	(0.4)	(2.2)	(0.4)	(2.2)	(0.7)
At 31 December 2017	1.6	8.8	1.6	8.8	3.1
Proved developed	0.9	5.1	0.9	5.1	1.8
Probable developed	0.7	3.7	0.7	3.7	1.3
At 31 December 2017	1.6	8.8	1.6	8.8	3.1

Proved and probable reserves are based on independent reports prepared by consultants Netherland, Sewell & Associates (for the Erskine Field in the UK North Sea) in accordance with the reserve definitions of the Canadian Oil and Gas Evaluation Handbook. Gas reserves at 31 December 2016 and 2017 have been converted to barrels of oil equivalent using a factor of 6.0 bcf per mmboe for Western Europe (Erskine field reserves) on the basis of a nominal gas calorific value of 1,000 BTU per cubic foot.

The resources of the Columbus field in the UK North Sea have been classified as Contingent Resources as at 31 December 2016 and 2017.

### **GLOSSARY**

bbl barrel of 42 US gallonsbcf billion standard cubic feet

boe barrels of oil equivalent (barrels of oil, condensate and LPG plus the heating equivalent of gas

converted into barrels at the appropriate rate)

**BKR Assets** Bruce, Keith and Rhum fields interests to be acquired

CPR Competent Persons Report

FDP Field Development Plan

HPHT High pressure high temperaturemscf thousand standard cubic feet

mmbbl million barrels

mmboemillion barrels of oil equivalentmmscfmillion standard cubic feet

mmscfd million standard cubic feet per day

NGLs Natural gas liquids extracted from gas streams

NTS National Transmission System

**OGA** Oil and Gas Authority

Overlift Volumes of oil or NGLs sold in excess of volumes produced

**Underlift** Volumes of oil or NGLs produced but not yet sold

P10 A high estimate that there should be at least a 10% probability that the quantities recovered

will actually equal or exceed the estimate

**P50** A best estimate that there should be at least a 50% probability that the quantities recovered

will actually equal or exceed the estimate

P90 A low estimate that there should be at least a 90% probability that the quantities recovered

will actually equal or exceed the estimate

Pigging A process of pipeline cleaning and maintenance which involves the use of devices called pigs

**Proved Reserves** Proved reserves are those Reserves that can be estimated with a high degree of certainty

to be recoverable. It is likely that the actual remaining quantities recovered will exceed the

estimated proved reserves

Probable Reserves Probable reserves are those additional Reserves that are less certain to be recovered than

proved reserves. It is equally likely that the actual remaining quantities recovered will be

greater or less than the sum of the estimated proved + probable reserves

**Possible Reserves** Possible reserves are those additional Reserves that are less certain to be recovered than

probable reserves. It is unlikely that the actual remaining quantities recovered will exceed the

sum of the estimated proved + probable + possible reserves

**Reserves** Estimates of discovered recoverable commercial hydrocarbon reserves calculated in

accordance with the Canadian National Instrument 51-101

Contingent Resources Estimates of discovered recoverable hydrocarbon resources for which commercial

production is not yet assured, calculated in accordance with the Canadian National

Instrument 51-101

Prospective Resources Estimates of the potential recoverable hydrocarbon resources attributable to undrilled

prospects, calculated in accordance with the Canadian National Instrument 51-101

TAC Technical Assistance Contract
Tcf Trillion standard cubic feet

**UKCS** United Kingdom Continental Shelf

### **CORPORATE INFORMATION**

### Registered and Main Office

52 George Street London W1U 7EA

### Nominated Advisor & UK Broker

Peel Hunt LLP Moor House 120 London Wall London EC2Y 5ET

### Auditor

Ernst & Young LLP 1 More London Place London SE1 2AF

### Bankers

Barclays, Lloyds

### **Company Secretary**

Amanda Bateman

### **UK Registrar**

Capita Asset Services 34 Beckenham Road Kent BR3 4TU

### Listing

AIM, London Symbol: SQZ

### Website

www.serica-energy.com

### **Company Number**

5450950

### **SERICA ENERGY PLC**

52 GEORGE STREET LONDON WIU 7EA UNITED KINGDOM

**T** +44 (0) 20 7487 7300 **F** +44 (0) 20 7487 7330

info@serica-energy.com www.serica-energy.com

